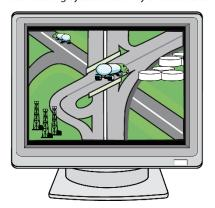


North Carolina

Department of Revenue Motor Fuels EDI Implementation Guide

Fuel Tracking System... the way of the future.



Version 1.0

October 2005 ANSI ASC X12 V.4030

(Adapted from the FTA Electronic Combined Reporting Methods Implementation Guide)

NCDOR Updated November 2022 v.1.0.6

Table of Contents

Chapter 1 - Introduction	1-5
General Information	1-5
Advantages	
Contact Information.	
Understanding EDI	
EDI Version.	
EDI Filing Method	
EDI 813 File Naming Convention	
EDI 820 File Naming Convention	
EDI File Structure	
Available EDI Filing	
EDI 813 Timely Filing	
EDI 820 Timely Payment	
EDI 813 Certification Procedures.	1-11
EDI 820 Certification Procedures.	
EDI 813 Production Filing Procedures	
EDI 820 Production Filing Procedures	
EDI Acknowledgments	
FTA Review	
Chapter 2 - Motor Fuels X12 Data Model	2-14
Chapter 3 – X12 Attribute and Separator Conventions	3-15
Chapter 4 – X12 EDI Envelope	4-16
Envelope Flows	4-16
Interchange Control Header Description	4-17
Functional Group Header Description	4-18
Functional Group Trailer Description	4-18
Interchange Control Trailer Description	4-18
Chapter 5 - 813 EDI Combined Reporting	5-19
ANSI ASC X12 – 813 EDI Standard	5_10
813 Structure	
813 Map Flow	
Transaction Set Header Description	
Transaction Set - Terminal Operator Report (TOR)	
Sequence ID Number Usage	5-30
Transaction Set - Supplier/Distributor Report (SDR)	
Transaction Set - Transporter Report (CCR)	
Summary Information	
Schedules	
Transaction Set Trailer Description	
Chapter 6 - 820 ACH Debit Payment	6-50
ANSI ASC X12 – 820 EDI Standard	6-50
820 Structure	
820 Map Flow	
Transaction Set Trailer Description	
Chapter 7 - 997 Functional Acknowledgment	7-66
ANSI ASC X12 – 997 EDI Standard	
997 EDI Map	
Transaction Set Header Description	

Table of Contents

Transaction Set Trailer Description	7-70
Appendix A - EDI Trading Partner Profile	A-72
Appendix B - Filing Procedures	В-76
Appendix C - North Carolina Schedules	
Appendix D - North Carolina Product Codes	D-78
Appendix E - Summary Codes / TIA Codes	E-79
Appendix F - Transaction Type Mode Codes	F-82
Appendix G - USA States, Canadian Provinces/ Territories and Mexican States	s Codes . G-83
Appendix H - Open	Н-85
Appendix I - Amended Returns	1 06
	1-00
Appendix J - Sample EDI Files	
Appendix J - Sample EDI Files	J-87
	J- 87
Gas-1202 Motor Fuel Supplier Return (SDR)	J-87 J-87 J-90 J-91
Gas-1202 Motor Fuel Supplier Return (SDR)	J-87J-87J-90J-91J-93

Table of Contents

References

ASC X12 The Accredited Standards Committee

Subcommittee - X12G - Government

Task Group 2 (X12G/TG2)

Tax Information Interchange Development

TIGERS

World Wide Web site: http://www.x12.org

ASC X12 Standards Manual Publications Manager, Publications Department

Data Interchange Standards Association (DISA)

333 John Carlyle Street, Suite 600, Alexandria, VA 22314

Phone: 703-548-7005 FAX: 703-548-5738

E-mail: publications@disa.org

World Wide Web site: http://www.disa.org

FTA Uniformity Guide Motor Fuel Tax Section, Uniformity Project

Federation of Tax Administrators (FTA)

444 N. Capitol St., NW, Washington, DC 20001

Contact: Cindy Anders-Robb

Phone: (307) 632-4144 Fax: (307) 632-3234 E-mail: cindy.anders-robb@taxadmin.org World Wide Web site: http://www.taxadmin.org

It is recommended that you refer to the FTA Uniformity Guide to implement the Motor Fuels Uniformity methods.

Chapter 1 - Introduction

The North Carolina Department of Revenue (Department) is implementing an electronic filing program. Both returns and payments will be accepted in the Department's electronic filing program. The following returns are included in the new filing program, as well as payments for any of these returns:

- o Gas-1202: Motor Fuel Supplier Return
- o Gas-1204: Motor Fuel Terminal Operator Return
- o Gas-1301: Motor Fuel Transporter Return

General Information

Electronic Data Interchange (EDI) is the exchange of business documents from one company's computer to another company's computer in machine-processable formats. Purchase orders, invoices, and tax forms can all be exchanged via EDI. Using EDI to exchange business information reduces the expense associated with processing paper (sorting mail, opening envelopes, logging in of documents, etc.). In addition, the costs, errors and time delays associated with data entry are also reduced. Diverse industries have found that EDI makes tremendous economic sense. Government agencies also see the value in reducing the paper-intensive filing of motor fuel returns by implementing EDI.

Advantages

Trading partners using EDI are able to reduce paperwork and costs of handling that paperwork.

- Filing via EDI eliminates postal delays and associated late filing penalties.
- Data entry errors are greatly reduced.
- Fuel Tracking and Cross Matching will be computerized, giving the Department tools to reduce fraud, and therefore
 giving fuel distributors a level playing field.
- Complete audit trail of tax forms and schedules.

This EDI Implementation guide follows version 4030 of the EDI ANSI ASC X12 standards. This guide's purpose is to assist you in implementing and filing EDI for motor fuel returns and associated schedules.

Contact Information

EDI Coordinator: Colleen Burgess Phone: (919) 707-7516 Fax: (919) 250-7898

E-mail: EDICoordinator@ncdor.gov

Business Contact: Isa Momoh
Phone: (919) 707-7531
Fax: (919) 250-7898

E-mail: <u>Isa.Momoh@ncdor.gov</u>

Note: All correspondence should be sent to the following address:

North Carolina Department of Revenue

Excise Tax Division

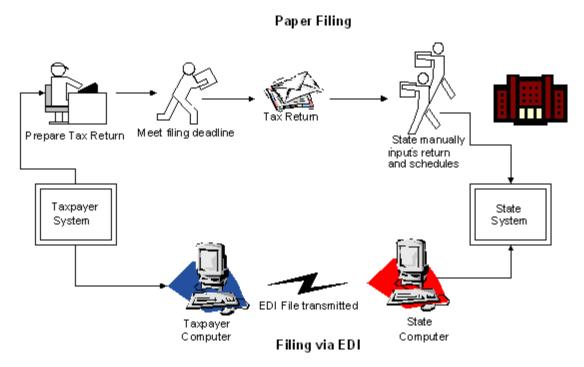
3301 Terminal Drive, Suite 125

Raleigh, NC 27604

Understanding EDI

EDI is used extensively in industry. For example, the retail and manufacturing industries submit purchase orders, cut invoices, process shipping notifications, and remit payments; all electronically. Accuracy is increased and cost is reduced. Because documents are filed electronically, businesses no longer need to store large quantities of paper documents.

EDI may seem complex, but once the basics are understood, the concept is really quite simple. As stated earlier, EDI is a method to electronically exchange business documents using a standard format. To facilitate this exchange of documents, two things are needed. First, the taxpayer (or trading partner) needs a method to send and receive electronic documents. Second, the taxpayer needs software to translate schedules and tax returns into the standard EDI format.



EDI Version

North Carolina is using the ANSI ASC X12 Version Release 004030 EDI standards for the EDI 813 (Electronic Filing of Tax Return Data) and the EDI 820 (ACH Debit Payment) transaction set. Many states have implemented, or are planning on implementing, the EDI 813 for motor fuel tax filing. Previous releases of the EDI 813 transaction set allowed for individual state variations in EDI filing. Version 4030 promotes uniformity in motor fuel tax filing. As more states migrate to the 4030 version, filers will be able to create a more generic EDI map, reducing the effort needed to track individual state variations.

EDI Filing Method

The Department will accept EDI files via a secure web application. For more information about filing procedures, see Appendix B on Filing Procedures.

EDI 813 File Naming Convention

Format: NCacct_rpt_ccyymm_nn.edi

- "NC" is the state abbreviation
- "acct" is the 11 digit State Account Number
- "rpt" is a three character return type
 - o "SDR" Supplier
 - o "CCR" Transporter
 - o "TOR" Terminal Operator
 - o "CBF" Combined Returns
- "ccyymm" is the reporting period year and month
- "nn" represents an original or amended sequence
 - o "00" for an original return (including resubmissions of an original)
 - o "01" for the first amended return
 - o "02" for the second amended return
 - o etc.

Examples: NC11122233301 CBF 200501 00.edi

"NC" for North Carolina

• "11122233301" for the 11 digit State Account Number

• "CBF" the file contains more than one return type (Supplier and/or Terminal

Operator and/or Transporter)

"200501" for the reporting year and month
"00" the file contains an original return

NC11122233301 SDR 200501 01.edi

"NC" for North Carolina

• "11122233301" for the 11 digit State Account Number

• "SDR" the file contains only the Gas 1202 Supplier Return

• "200501" for the reporting year and month

• "01" the file contains the first amended Supplier Return

The Department prefers to receive all returns in a single file (using separate 813 Transaction Sets). However, the filer can choose to send each Supplier Return, Terminal Operator Return, and Transporter Return in a separate file. Do not include returns in the same file as the 820 transaction sets.

EDI 820 File Naming Convention

Format: NCacct_PAY_ccyymm_nn.edi

- "NC" is the state abbreviation
- "acct" is the 11 digit State Account Number
- "PAY" indicates payment
- "ccyymm" is the reporting period year and month
- "nn" represents an original or amended sequence
 - o "00" for an original payment (including resubmissions of an original)
 - o "01" for the first subsequent payment
 - o "02" for the second subsequent payment
 - o etc.

Examples:

NC11122233301_PAY_200501_00.edi

"NC" for North Carolina

• "11122233301" for the 11 digit State Account Number

• "PAY" indicates a payment

"200501" for the reporting year and month
"00" the file contains an original return

NC11122233301 PAY 200501 02.edi

• "NC" for North Carolina

• "11122233301" for the 11 digit State Account Number

• "PAY" indicates a payment

"200501" for the reporting year and month"01" represents the first subsequent payment

The Department prefers to receive all payments in a single file (using separate 820 Transaction Sets). However, the filer can choose to send each payment in a separate file. Do not include payments in the same file as the 813 transactions sets.

EDI File Structure

Each 813 (return) must be submitted with its own ST loop (ST segment through SE segment). Multiple ST-SE loops can be submitted under one ISA envelope or each can be sent under a separate ISA envelope. However, since the ISA15 controls the test/production indicator; test and production returns cannot be combined under the same ISA envelope.

Each 820 (payment) must be submitted with its own ST loop (ST segment through SE segment). Multiple ST-SE loops can be submitted under one ISA envelope or each can be sent under a separate ISA envelope. However, since the ISA15 controls the test/production indicator; test and production returns cannot be combined under the same ISA envelope.

Note: Each EDI file must contain either all 813 transaction sets or all 820 transaction sets. The two transaction sets should never be included in one file.

Available EDI Filing

The following returns may be filed via EDI:

- Gas-1202: Motor Fuel Supplier Return
- Supporting Schedules for Gas–1202
 - Supplier Schedule of Tax-Paid Receipts
 - o Supplier Schedule of Disbursements
- Gas-1204: Motor Fuel Terminal Operator Return
- Supporting Schedules for Gas–1204
 - o Terminal Operator Schedule of Receipts
 - o Terminal Operator Schedule of Disbursements
- Gas-1301: Motor Fuel Transporter Return
- Supporting Schedules for Gas–1301
 - Schedule of Deliveries

Payments for the Gas-1202, Gas-1204 and Gas-1301 may also be filed via EDI.

EDI 813 Timely Filing

The due date for filing your Motor Fuel Tax Return and Schedules via EDI is the same as if you had filed a paper return. This means the EDI filing must be both transmitted and received by the Department on or before the due date.

Due dates for each return follow:

Gas-1202: Motor Fuel Supplier Return

The Supplier return is due on or before the 22nd day of the month following the month of activity.

Gas-1204: Motor Fuel Terminal Operator Return

The Terminal Operator return is due the 22nd of the month following the month of activity.

Gas-1301: Motor Fuel Transporter Return

The Transporter Return is due the 22nd of the month following the month of activity.

If a return due date falls on a holiday or weekend, the tax return is due no later than the first business day after the holiday or weekend. The Department bases timely returns on the date of receipt of the electronic return.

HOLIDAY SCHEDULE

New Year's Day January 1st

Martin L. King Day Third Monday in January
Good Friday Three days before Easter
Memorial Day Last Monday in May

Independence Day July 4th

Labor Day First Monday in September

Veteran's Day November 11th

Thanksgiving Day Fourth Thursday in November and Friday after Thanksgiving

Christmas Day December 24th, December 25th, and December 26th

NOTE: State Holiday - When a legal holiday falls on a Sunday, it will be observed on the following Monday. When a legal holiday falls on a Saturday, it will be observed

on the preceding Friday.

EDI 820 Timely Payment

The due date for paying your Motor Fuel Tax payments via EDI is the same as if you had sent an EFT payment or check. This means the EDI payment must be both transmitted and received by the Department on or before the due date.

The payment due date for the **Gas–1202 Motor Fuel Supplier Return** is on or before the 22nd day of the month following the month of activity.

If a tax due date falls on a Saturday, Sunday, or a State or bank holiday, the deposit by EDI is required on or before the next banking day. If the initiation date falls on a Saturday, Sunday, or a State or bank holiday the transaction by EDI must be initiated on the preceding business day.

EDI 813 Certification Procedures

- 1) Prior to submitting an EDI file for testing you must complete a Trading Partner Agreement and mail an original signed copy to the Department. A copy of the Trading Partner Agreement can be found in Appendix A.
- 2) You are required to file returns online by manually keying returns in the online application until you have successfully completed the EDI certification phase and are approved for EDI production using Version 4030.
- 3) Three successful transmissions of different filing period returns satisfy the certification phase. You must submit test files for each type of return you file. Please submit your three most current month's tax returns as your test returns.
- 4) The files are processed each business day, translated and reviewed by the Department. Please view your message folder from the Main Menu of the Fuel Tracking System. Your message will be available within 24 hours after the date of transmission.
- 5) After receiving each test, we will notify you of the results.
- 6) After successfully completing all phases, you will be notified that you may begin production EDI filing of your returns.
- 7) Whenever you make a significant change to your program, you should run another test with us to ensure accuracy and reliability.

EDI 820 Certification Procedures

- 1) Prior to submitting an EDI file for testing you must complete a Trading Partner Agreement and mail an original signed copy to the Department. A copy of the Trading Partner Agreement can be found in Appendix A.
- 2) You are required to make payments using your current method until you have successfully completed the certification phase and are approved for production using Version 4030.
- 3) Two successful transmissions of Supplier Return Payments satisfy the certification phase.
- 4) The files are processed each business day, translated and reviewed by the Department. Please view your message folder from the Main Menu of the Fuel Tracking System. Your message will be available within 24 hours after the date of transmission.
- 5) After receiving each test, we will notify you of the results.
- 6) After successfully completing all phases, you will be notified that you may begin production EDI filing of your payments.
- 7) Whenever you make a significant change to your program, you should run another test with us to ensure accuracy and reliability.

EDI 813 Production Filing Procedures

- 1. Before filing a production return, your company must be certified by the Department's EDI Coordinator. See EDI Certification Procedures for further instruction on test filings.
- 2. After completing the certification phase, you will be notified when you are to begin production EDI filing.
- 3. When filing a production return, remember to change your ISA15 (test/production flag) from 'T' to 'P'.
- 4. Follow the steps listed in Appendix B (Filing Procedures) to transmit your file.
- 5. Confirm receipt of your EDI filing by viewing your message folder from the Main Menu of the Fuel Tracking System. Your message will be available within 24 hours after the date of transmission. If you have not received a message within 24 hours, it is your responsibility to contact the Department.

EDI 820 Production Filing Procedures

- 1. Before filing a production payment, your company must be certified by the Department's EDI Coordinator. See EDI Certification Procedures for further instruction on test filings.
- 2. After completing the certification phase, you will be notified when you are to begin production EDI payments.
- 3. Filers sending payments in production should not double-pay by initiating EFT payments or sending checks.
- 4. When filing a production payment, remember to change your ISA15 (test/production flag) from 'T' to 'P'.
- 5. Follow the steps listed in Appendix B (Filing Procedures) to transmit your file.
- 6. Confirm receipt of your EDI payment by viewing your message folder from the Main Menu of the Fuel Tracking System. Your message will be available within 24 hours after the date of transmission. If you have not received a message within 24 hours, it is your responsibility to contact the Department.

EDI Acknowledgments

Normally vendors/taxpayers will be able to view messages within 24 hours after transmission of the EDI tax filing. Check the message to determine that the filing was received and whether it passed EDI syntax checks. If the vendor/taxpayer cannot retrieve the message within 24 hours, he should contact the Department.

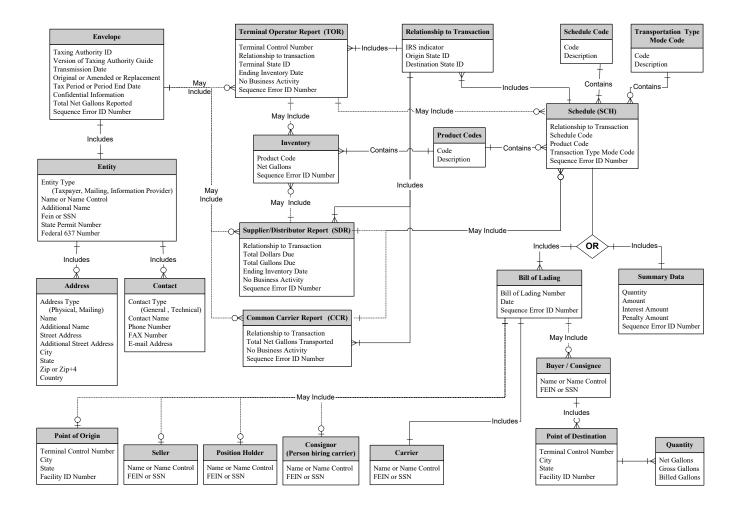
If the message cannot be retrieved within 24 hours it is the vendor/taxpayer's responsibility to follow up and contact the Department.

Please note that receipt of the message only signifies that the EDI tax filing was received by the Department; it does not signify that the electronic return and schedules were an acceptable filing. The electronic return and schedules will be checked further for accuracy. The Department will contact the vendor/taxpayer if there are any questions regarding the return, or if any corrections are required.

FTA Review

This guide was submitted to the FTA Uniformity Committee for approval and was approved June 10th, 2005.

Chapter 2 - Motor Fuels X12 Data Model



Chapter 3 - X12 Attribute and Separator Conventions

Attributes

Attribute	Definition						
Data Element Type	Nn – Numeric	Numeric type data element is symbolized by the two-position representation (Nn). N indicates a numeric, and n indicates the decimal places to the right of a fixed, implied decimal point. N0 (N Zero) is a numeric with no decimal places.					
	R – Decimal (Real)	The decimal point is optional for integer values, but is required for fractional values. For negative values, the leading minus (-) sign is used. Absence of this sign indicates a positive value. The plus (+) sign should not be transmitted.					
	ID – Identifier	An identifier data element must always contain a value from a predefined list of values that is maintained by ASC X12 or by other bodies that are recognized by ASC X12.					
	AN – String	A string (Alphanumeric) is a sequence of any characters from the basic or extended character sets. It must contain at least one non-space character. The significant characters must be left justified. Leading spaces, if any, are assumed to be significant. Trailing spaces should be suppressed.					
	DT – Date	Format for the date type is CCYYMMDD. CC is the century digits of the year (ex. 19, 20). YY is the last two digits of the year (00-99), MM is the numeric value of the month (01-12), and DD for the day (01-31).					
	TM – Time	Format for the time type is HHMMSS, expressed in 24-hour clock format. HH is the numeric value for hour (00-23), MM for minute (00-59), and SS for second (00-59).					
Requirement Designator	M Mandatory da O Optional data or is based on X Relational data one is present	ement is used in a segment. Ita element - This element is required to appear in the segment. element - The appearance of this data element is at the option of the sending party a mutual agreement of the interchange parties. Ita element - Relational conditions may exist between two or more data elements. If the other/s is required. The relational condition is displayed under the Syntax X12 Standards.					
Data Element Length		positions assigned to a data element. Example: Data element length of 2/10. You racters but no more than 10 characters for this element (minimum of 2/ maximum of					
Semantic Note Designator	of a desi appo	ata element within a segment may have a designator (Z) that indicates the existence semantic note. Semantic notes are considered part of the standard. If a condition gnator and a semantic note both affect a single data element, the condition will ear first, separated from the semantic note designator by a vertical bar (). The aber 00 to the left of the comment identifies semantic notes that are general in nature.					

Separator Requirements

· · · · · · · · · · · · · · · · · · ·								
Type	ASCII Value	EBCDIC Value	Character	Character Name				
Repetition Separator	7C	4F		Pipe				
Segment Terminator	5C	E0	\	Back Slash				
Element Separator	7E	A1	~	Tilde				
Sub-element Separator	5E	5F	^	Caret				
Padding Character	20	40	Space	Space				

Chapter 4 - X12 EDI Envelope

Envelope Flows

ISA Interchange Control Header	
- GS Functional Group Header-	
-813 Transaction Set (Tax Information Exchange)	Max 1
813 details are defined in this guide.	
GE Functional Group Trailer	
IEA Interchange Control Trailer	
ISA Interchange Control Header	
- GS Functional Group Header	
-997 Transaction Set (Functional Acknowledgement)	
997 details are defined in this guide.	
- GE Functional Group Trailer	
- GE Functional Group Trailer IEA Interchange Control Trailer	

Key:

Not Used Syntax Notes FTA Notes NC Notes Not used: no data to transmit

Note: Notes defined by X12 Standards
Note: Notes defined by FTA Uniformity

Note: Notes defined by the North Carolina Department of Revenue to further clarify the Department's requirements

Struck-out Text

Text, elements or entire segments that are struck out (example), are part of the Uniform map, but are not used by North Carolina

Interchange Control Header Description

Interchai	nge Seg	ment						(Required)
Element	Elem	Sub-Ele	Field	Field Name	Field	Len	gth	Field
ID	Ref#	Ref#	Status		Type	Min.	Max.	Description
ISA01	I01		M	Authorization Information	ID	2	2	00 110 Hamorization information resent
				Qualifier				(No Meaningful Information In Isa02)
ISA02	I02		M	Authorization Information	AN	10	10	Thromasion word for additional registration of
								authorization of the interchange sender or the
70 4 02	102		3.6		TD	2		data in the interchange. Enter 10 Spaces
ISA03	I03		M	Security Information Qualifier	ID	2	2	"00" = No Security Information Present (No Meaningful Information In ISA 04)
ISA04	I04		M	Security Information	AN	10	10	This is used for identifying the security
13A04	104		1V1	Security information	AIN	10	10	information about the interchange sender or the
								data in the interchange. Enter 10 spaces.
ISA05	I05		M	Interchange ID Qualifier	ID	2	2	
								to designate the sender ID element being
								qualified.
ISA06	I06		M	Interchange Sender ID	AN	15		Filer FEIN followed by 6 spaces
ISA07	I05		M	Interchange ID Qualifier	ID	2	2	1 1 1
								used to designate the receiver ID element being
ISA08	I07		M	Intended on Description ID	ANI	15	1.5	qualified. "NCMOTORFUELS" followed by 3 spaces
ISA08 ISA09	I07		M	Interchange Receiver ID Interchange Date	AN DT	6	6	, ,
ISA10	I09		M	Interchange Time	TM	4	4	
ISA11	I65		M	Repetition Separator	1 1V1	1	1	
15/111	103		171	Repetition Separator		1	1	ASCII - 7C HEX
ISA12	I11		M	Interchange Control Version	ID	5	5	
				Number				
ISA13	I12		M	Interchange Control Number	N0	9	9	1
								identifies the interchange data to the sender. The
								sender assigns this number.
ISA14	I13		M	Acknowledgment Requested	ID	1	1	8 1
ISA15	I14		M	Usage Indicator	ID	1	1	1 110 augustion Date
ISA16	I15		M	Common and Carlo Element		1	1	"T" = Test Data "^" = EBCDIC - 5F HEX
15A10	113		IVI	Component Sub-Element Separator		1	1	ASCII – 5F HEX
ISA~00~		~00~		1	L~NCMOT	DRFIJET:	s ~0	31022~0835~ ~00403~00000001~0~T~^\
Syntax No	tes:	None			_ 1,011011			
FTA Note:			oes not in	clude the century based on the	ANSI AS	SC X12	Standa	rd.
1 111 1000		1.5/107 U	, c. j 110 t 11	iciaac the centary based on the	1 11 10 1 1 1	J 2111	~	4 1347

Functional Group Header Description

Function	Functional Group Segment (Required)									
Element	Elem.	Sub-Ele	Field	Field Name	Field	Len	gth	Field		
ID	Ref#	Ref#	Status		Type	Min.	Max.	Description		
GS01	479		M	Functional Identifier Code	ID	2	2	"TF" for 813 Transaction Set		
								"RA" for 820 Transaction Set		
								"FA" for 997 Transaction Set		
GS02	142		M	Application Sender's Code	AN	2	15	Code identifying party sending transmission.		
								Code assigned by sender and agreed to by trading		
								partner.		
								Filer FEIN		
GS03	124		M	Application Receiver's Code	AN	2	15	Code identifying party receiving transmission.		
								Code assigned by receiving and agreed to by		
								trading partner.		
6604	2.72		3.67	.				"NCMOTORFUELS"		
GS04	373		M/Z	Date	DT	8		"CCYYMMDD" = Date		
GS05	337		M/Z	Time	TM	4		"HHMMSSDD" = Time		
GS06	28		M/Z	Group Control Number	N0	1	9	Assigned number originated and maintained by		
								the sender.		
GS07	455		M	Responsible Agency Code	ID	1	2	"X" = ASC X12		
GS08	480		M	Version/ Release / Industry	AN	1	12	"004030"		
				Identifier Code						
GS~TF~1	2345678	89~NCMO	CORFUEI	s~20031022~0835~1101~2	ζ~00 4 03	0\				
Syntax No	tes:	None								
FTA Note:		None								

⁸¹³ Electronic Filing of Tax Return Data – see page 5-19 997 Functional Acknowledgement – see page 7-66

Functional Group Trailer Description

Function	Functional Group Segment (Required)																																									
Element	Elem	Sub-Ele	Field	Field Name	Field	Length		Length		Length		Length		Length		Length		Length		Length		Length		Length		Length		Length		Length		Length		Length		Length		Length		Length		Field
ID	Ref#	Ref#	Status		Type	Min.	Max.	Description																																		
GE01	97		M	Number Of Transaction Sets Included	N0	1	6	Count of transaction sets within this GS/GE.																																		
GE02	28		M/Z	Group Control Number	N0	1		The data interchange control number in the trailer must be identical to the same data element in the associated functional header (GS06).																																		
GE~1~110	GE~1~1101\																																									
Syntax No	Syntax Notes: None																																									
FTA Note:		None																																								

Interchange Control Trailer Description

Intercha	Interchange Segment (Required)																			
Element	Elem	Sub-Ele	Field	Field Name	Field	Length		Length		Length		Length		Length		Length		Length		Field
ID	Ref#	Ref#	Status		Type	Min.	Max.	Description												
IEA01	I16		M	Number Of Included Functional Groups	N0	1	5	Count of Function Groups Within This ISA/IEA.												
IEA02	I12		M	Interchange Control Number	N0	9		The interchange number in the trailer must be identical to the same data element in the associated interchange header (ISA13).												
IEA~1~00	IEA~1~00000001\																			
Syntax No	Syntax Notes: None																			
FTA Note:		None																		

Chapter 5 - 813 EDI Combined Reporting

ANSI ASC X12 – 813 EDI Standard

FUNCTIONAL GROUP-TF This Draft Standard for Trial Use contains the format and establishe Electronic Filing of Tax Return Data Transaction Set (813) for use w Data Interchange (EDI) environment. This transaction set can be us file tax returns with a federal, state, or local taxing authority and whi to the tax return. NOTE POS.NO. SEG.ID NAME	REQ.DES. M M M O O O REQ.DES.	context of	f an Electronic electronically ments related LOOP REPEAT >1
FUNCTIONAL GROUP- TF This Draft Standard for Trial Use contains the format and establishe Electronic Filing of Tax Return Data Transaction Set (813) for use w Data Interchange (EDI) environment. This transaction set can be us file tax returns with a federal, state, or local taxing authority and whi to the tax return. NOTE POS.NO. SEG.ID NAME	REQ.DES. M M M O O O REQ.DES.	MAX USE 1 1 1 1 1 1 0 1000 1000 1 2 1 2 1 2	f an Electronic electronically ments related LOOP REPEAT >1
Electronic Filing of Tax Return Data Transaction Set (813) for use w Data Interchange (EDI) environment. This transaction set can be us file tax returns with a federal, state, or local taxing authority and whi to the tax return. Table 1 SEG.ID NAME ST Transaction Set Header BTI Beginning Tax Information 0300 DTM Date/Time Reference N 0400 ITA Tax Information and Amount 0430 REF Reference Identification 1RN Trace BPR Beginning Segment for Payment Order/Remittance Advice LOOP ID - N1 N 0500 M1 Name N 0500 N4 Name Structure Components N 0400 N4 Geographic Location 1000 PER Administrative Communications Contact Table 2 SEG.ID NAME LOOP ID - TFS TABLE 2 SEG.ID NAME LOOP ID - N1 N 0500 MSG Message Text LOOP ID - N1 N 0500 MSG Message Text LOOP ID - N1 Name	REQ.DES. M M M O O O REQ.DES.	MAX USE 1 1 1 1 1 1 0 1000 1000 1 2 1 2 1 2	f an Electronic electronically ments related LOOP REPEAT >1
Data Interchange (EDI) environment. This transaction set can be us file tax returns with a federal, state, or local taxing authority and whi to the tax return. Table 1 SEGLID NAME ST Transaction Set Header BTI Beginning Tax Information 3000 DTM Date/Time Reference N 0400 TRN Trace BPR Beginning Segment for Payment Order/Remittance Advice LOOP ID - N1 N 0500 N1 Name N2 Additional Name Information 1000 N2 Additional Name Information 1000 N3 Address Information 1000 N4 Geographic Location PER Administrative Communications Contact Table 2 SEGLID NAME LOOP ID - TFS Tax Form REF Reference Identification Table 2 SEGLID NAME LOOP ID - TFS Tax Form REF Reference Identification DTM Date/Time Reference MSG Message Text LOOP ID - N1 N 0500 N1 Name	REQ.DES. M M M O O O REQ.DES.	MAX USE 1 10 1000 10 1000 2 10 2 10 2	electronically ments related LOOP REPEAT
file tax returns with a federal, state, or local taxing authority and whit to the tax return. Table 1 SEG.ID NAME ST. Transaction Set Header BTI Beginning Tax Information 0300 DTM Date/Time Reference N 0400 TIA Tax Information and Amount 0430 REF Reference Identification TRN Trace BPR Beginning Segment for Payment Order/Remittance Advice LOOP ID - N1 N 0500 N1 Name N2 Additional Name Information N3 Address Information N4 Geographic Location PER Administrative Communications Contact Table 2 NOTE POS.NO. NOTE POS	REQ.DES. M M O O O O REQ.DES.	MAX USE 1 1 1 10 1000 1000 10000	LOOP REPEAT
Table 1 NOTE POS.NO. 10100 10200 10300 10300 10300 10300 10400 10400 10400 10401 10410	REQ.DES. M M O O O O O O REQ.DES.	1 1 1 1 1 1 1 1 1 1 1 1 1 1 1 1 1 1 1	LOOP REPEAT
NOTE POS.NO. SEG.ID NAME	M M M O O O O O O O O O O O O O O O O O	1 1 10 1000 1000 1000 1000 1000 2 10 2 2	>1 LOOP REPEAT
NOTE POS.NO. SEG.ID NAME	M M M O O O O O O O O O O O O O O O O O	1 1 10 1000 1000 1000 1000 1000 2 10 2 2	>1 LOOP REPEAT
NOTE POS.NO. SEG.ID NAME	M M M O O O O O O O O O O O O O O O O O	1 1 10 1000 1000 1000 1000 1000 2 10 2 2	>1 LOOP REPEAT
N	M M M O O O O O O O O O O O O O O O O O	1 1 10 1000 1000 1000 1000 1000 2 10 2 2	>1 LOOP REPEAT
N 0400 DTM Date/Time Reference N 0400 DTM Date/Time Reference DTM DTM DATE/TIME REference DTM DTM DATE/TIME REference DTM DTM DATE/TIME REference DTM DTM DTM DTM DTM D	M M O O O O O O O O O O O O O O O O O O	1 10 1000 10 1000 1000 1 2 10 2 10 2	LOOP REPEAT
N	M 0 0 0 0 0 0 0 0 0 0	10 1000 10 1000 1000 1000 1 2 10 2 2 1	LOOP REPEAT
N	0 0 0 0 0 0 0 0 0 0	1000 10 1000 1000 1000 1 2 10 2 2 1	LOOP REPEAT
N	0 0 0 0 0 0 0 0 0	10 1000 1000 1 1 2 10 2 1 1 2	LOOP REPEAT
N	0 0 0 0 0 0 0 0	1000 1000 1 1 2 10 2 1 1 2	LOOP REPEAT
N	0 0 0 0 0 0	1000 1 2 10 2 1 2	LOOP REPEAT
N	0 0 0 0 0	10 2 1 2	LOOP REPEAT
N 0500 0600 0600 0600 N2 Additional Name Information N2 Additional Name Information 0700 0700 1N2 Individual Name Structure Components N3 Address Information 0900 0700 0700 0700 0700 0700 0700 0700	0 0 0 0 0	10 2 1 2	LOOP REPEAT
NOTE POS.NO. NOTE	O O O O REQ.DES.	10 2 1 2	
NOTE POS.NO. N3 Address Information	O O O REQ.DES.	2 1 2	
NOTE POS.NO. NAME	O O REQ.DES.	1 2	
Table 2	O REQ.DES.	2	
NOTE POS.NO. SEG.ID NAME	0	MAX USE	
NOTE POS.NO. SEG.I	0	MAX USE	
NOTE POS.NO. SEGID NAME	0	MAX USE	
COOP ID - TFS	0	MAX USE	
0100			
0200 REF Reference Identification 0300 DTM Date/Time Reference 0400 MSG Message Text LOOP ID - N1 Name			100000
0300 DTM Date/Time Reference 0400 MSG Message Text N 0500 M1 Name	0	1 10	
0400 MSG MSsage Text LOOP ID - N1 N 0500 N1 Name	0	10	
N 0500 <u>N1</u> Name	0	1000	
N 0500 <u>N1</u> Name			>1
0600 N2 Additional Name Information	0	1	
	0	2	
0700 IN2 Individual Name Structure Components	0	10	
0800 N3 Address Information 0900 N4 Geographic Location	0	2 1	
LOOP ID - TIA		<u> </u>	10000
N 0920 TIA Tax Information and Amount	0	1	10000
0940 DTM Date/Time Reference	o	10	
0960 MSG Message Text	0	1000	
LOOP ID - FGS			100000
1000 FGS Form Group	0	1	
1100 REF Reference Identification	0	10	
1200 DTM Date/Time Reference	0	10	
N 1300 N1 Name	0	1	>1
N 1300 NI INSTITE	J	1	1.1
DECEMBER 1999			

¹ Data Interchange Standards Association, Inc. (DISA)

	1400	<u>N2</u>	Additional Name Information	0	2	I
	1500	IN2	Individual Name Structure Components	0	10	
	1600	<u>N3</u>	Address Information	0	2	
	1700	<u>N4</u>	Geographic Location	0	1	
			LOOP ID - TIA			10000
	1800	<u>TIA</u>	Tax Information and Amount	0	1	
	1900	<u>DTM</u>	Date/Time Reference	0	10	
	2000	MSG	Message Text	0	1000	
		— Tab	le 3			
E	POS.NO.	SEG.IE) NAME	REQ.DES.	MAX USE	LOOP REPEA
	0100	<u>SE</u>	Transaction Set Trailer	M	1	

NOTES

1/0400 The TIA segment allows for tax information and amounts associated with the entire filing. At least one occurrence of the TIA segment must be present in the transaction set, either in Table 1 or Table 2.

1/0500 This N1 loop reflects names and addresses associated with the entire filing.

2/0500 This N1 loop reflects names and addresses associated with a particular tax form (TFS).

 $2/0920 \quad \text{At least one occurrence of the TIA segment must be present in the transaction set, either in Table 1 or Table 2}.$

2/1300 This N1 loop reflects names and addresses associated with a particular subset of a tax form.

2/1800 At least one occurrence of the TIA segment must be present in the transaction set, either in Table 1 or Table 2.

2 DECEMBER 1999

² Data Interchange Standards Association, Inc. (DISA)

813 Structure

Struck-out Text

Text, elements or entire segments that are struck out (example), are part of the Uniform map, but are not used by North Carolina

Table1

Pos	Uniform	п
No	813 Map	Header
0100	ST	Transaction Set Header
0200	BTI	Identify Tax Agency Information
0300	DTM	Tax Filing Period
0400	TIA	Version of Taxing Authority's Implementation Guide
0400	TIA	Confidential Information
0400	TIA	Total Net Reported
0430	REF	Sequence ID Number
0500	N1	Taxpayer Name Detail
0600	N2	Additional Taxpayer Name Detail
0800	N3	Address Detail
0900	N4	City, State, Zip Code Detail
1000	PER	General Contact Person
1000	PER	EDI Contact Person
0500	N1	Mailing Name Detail
0600	N2	Additional Mailing Name Detail
0800	N3	Mailing Address Detail
0900	N4	Mailing City State Zip Code Detail

Table 2

Pos No	Uniform 813 Map	TOR	SDR	CCR	SUM	SCH
0100	TFS	Terminal Operator Report	Supplier/Distributor Report	Common Carrier Report	Summary Information	Schedules
0200	REF	Relationship to the Transaction				
0200	REF	Sequence ID Number				
0200	REF	No Activity	No Activity	No Activity		
0300	DTM	Sold/Purchase Date				
0300	DTM	Ending Inventory Date	Ending Inventory Date			
0500	N1					Point of Origin
0500	N1					Seller Information
0500	N1					Position Holder Information /Delivering Exchange Party
0500	N1					Receiving Exchange Partner Information
0500	N1					Person Hiring Carrier (Consignor)
0500	N1					Carrier Information
0500	N1					Buyer/Consignee Information
0500	N1					Point of Destination
0920	TIA	Total Due	Total Due	Total Delivered		
1000	FGS	Physical Inventory by Product	Physical Inventory by Product		Summary Data	Bill of Lading
1100	REF	Sequence ID Number	Sequence ID Number		Sequence ID Number	Sequence ID Number
1200	DTM					Bill of Lading Date
1800	TIA	Physical Inventory	Physical Inventory		Information	Bill of Lading Net
1800	TIA				Interest	Bill of Lading Gross
1800	TIA				Penalty	Bill of Lading Billed

Table 3

Pos No	Uniform 813 Map		Trailer
0100	SE	Transaction Set Trailer	

813 Map Flow

```
- 0100
          ST
              Transaction Set Header
                                          (TS 813)
                                                                                                                   Max 1
     0200
               BTI
                        Identify Tax Agency Information
     0300
               DTM
                        Tax Filing Period
     0400
               TIA
                        Version of Taxing Authority's Implementation Guide
     0400
               TIA
                        Confidential Information
     0400
               TIA
                        Total Net Reported
     0430
               REF
                        Sequence Error ID Number
    -0500
               N1 Loop
                          Taxpayer Name Detail-
                                                                                                              Max 1
                   N2
                             Additional Taxpayer Name Detail
          0600
                             Address Detail
          0800
                   N3
          0900
                             City, State, Zip Code Detail
                   N4
                             General Contact Person
          1000
                   PFR
          1000
                   PER
                             EDI Contact Person
    -0500
                           Mailing Name Detail-
               N1 Loop
                                                                                                              Max 1
          0600
                   N2
                             Additional Mailing Name Detail
          0800
                             Mailing Address Detail
          0900
                   N4
                             Mailing City, State, Zip Code Detail
              TFS Loop
    a 0100
                           Terminal Operator Report (TOR)
          0200
                             Relationship to the Transaction Information
          0200
                   REF
                             Sequence Error ID Number
          0200
                   REF
                             No Activity
          0300
                   DTM
                             Ending Inventory Date
         -1000
                   FGS Loop
                               Physical Inventory by Product
                                                                                                   Max 100,000
               1100
                        REF
                                  Sequence Error ID Number
               1800
                        TIA
                                  Physical Inventory
    = 0100
                           Supplier/Distributor Report (SDR)
              TFS Loop
          0200
                   REF
                             Relationship to the Transaction Information
                             Sequence Error ID Number
          0200
                   REF
                             No Activity
          0200
                   REF
          0300
                             Ending Inventory Date
                   DTM
          0920
                             Total Due
                   TIA
                   FGS Loop Line Items From Face of Return not Derived From Schedules ----- Max 100,000-
         -1000
               1100
                        REF
                                  Sequence Error ID Number
               1800
                        TIA
                                  Line Item Detail
                                                                                                                       Maximum Number of
    — 0100
               TFS Loop
                            Common Carrier Report (CCR)
                    REF
                              Relationship to the Transaction Information
           0200
           0200
                    RFF
                              Sequence Error ID Number
                              No Activity
           0200
                    RFF
           0920
                    TIA
                              Total Delivered
                            Summary Information =
               TFS Loop
    = 0100
                                                                                                                       TFS
          0200
                             Relationship to the Transaction information
                   REF
                                                                                                                       Loops
                             Sequence Error ID Number
          0200
                   FGS Loop
         _1000
                                Summary Data
                                                                                                   Max 100,000
                                  Sequence Error ID Number
               1100
                        REF
               1800
                        TIA
                                 Information
                                                                                                                       II
                                                                                                                       <u>ã</u>
               1800
                        TIA
                                  Interest
               1800
                        TIA
                                  Penality
                                                                                                                       ,
8
    = 0100
               TFS Loop
                           Schedules
          0200
                    REF
                             Relationship to the Transaction information
          0200
                             Sequence Error ID Number
          0500
                    N1
                             Point of Origin
          0500
                    N1
                             Seller Information
          0500
                             Position Holder Information
                    N1
          0500
                             Person Hiring Carrier (Consignor)
                    N1
          0500
                             Carrier Information
                    N1
                             Buyer/Consignee Information
          0500
                   N1
                             Point of Destination
          0500
                   N1
                    FGS Loop
         -1000
                                Bill Lading-
                                                                                                   Max 100,000
               1100
                        REF
                                  Sequence Error ID Number
               1200
                        DTM
                                  Bill of Lading Date
                                  Bill of Lading Net
               1800
                        TIA
               1800
                                  Bill of Lading Gross
                        TIA
                                  Bill of Lading Billed
               1800
                        TIA
                Transaction Set Trailer
-0100
          SE
```

813 Map/Envelope Structure

One or more 813 transaction sets can be included within an ISA/GS envelope. An ISA/GS envelope may contain all 813 transactions or all 820 transactions; different transaction sets may not be mixed in an envelope.

Key:

Not Used
Syntax Notes
Note: Notes defined by X12 Standards
Note: Notes defined by FTA Uniformity
NC Notes
Note: Notes defined by the North Carolina Department of Revenue to further clarify the Department's requirements

Struck-out Text
Text, elements or entire segments that are struck out (example), are part of the Uniform map, but are not used

by North Carolina

Transaction Set Header Description

Beginnin	eginning of Transaction Set (Required)								
Header S	Header Segment Pos. No. 0100								
Element	Elem	Sub-Ele	Field	Field Name	Field	Len	gth	Field	
ID	Ref#	Ref#	Status		Type	Min	Max	Description	
ST01	143		M	Transaction Set Code	ID	3	3	Transaction Set Type "813"	
ST02	329		M	Transaction Set Control Number	AN	4	9	The defined and de centre hameer	
								(same value as SE02)	
ST03	1705		O/Z	Implementation Convention	AN	1	5	Version of Taxing Authority's implementation	
				Reference				Guide	
								"1.0" = North Carolina Version	
ST~813~	1001~3	1.0\							
Syntax No	tes:	None							
FTA Note	:	It is rec	ommend	ed that the ST03 be used to help id	lentify w	hich i	mplen	nentation guide the trading partner is using.	
This element will help the receiver of the data determine if the sender is using an old guide or the most curr						using an old guide or the most current guide			
	for the data transmission.								
NC Notes:	C Notes: North Carolina requires use of ST03								

Identify	Tax A	gency In	format	ion				(Required)
Begin Ta	ax Info	rmation	Segme	nt				Pos. No. 0200
Element	Elem	Sub-Ele	Field	Field Name	Field	Len	gth	Field
ID	Ref#	Ref#	Status		Type	Min	Max	Description
BTI01	128		M	Reference Number Qualifier	ID	2	2	"T6" = Defines as Tax Filing
BTI02	127		M	Reference Number	AN	3	3	Betermined by 1 111
								"050" = All Fuels Tax Filings
BTI03	66		M	ID Code Qualifier	ID	2	2	"47" = Tax Authority
BTI04	67		M	ID Code	AN	2	20	Determined by Tax Authority
								""NCMOTORFUELS""
BTI05	373		O	Transaction Create Date	DT	8	8	"CCYYMMDD" = Transmission Date
BTI06	818		O	Name Control ID	AN	4	4	First 4 positions of Taxpayer's Legal Business
								Name. If business name is less than 4 characters,
								left justify name control and pad with "*".
BTI07	66		X	ID Code Qualifier	ID	2	2	
								Number
								"34" = Social Security Number
							- 10	"50" = Canadian Business Number
BTI08	67		X	ID Code	AN	9	18	Taxpayer's FEIN or SSN or Canadian Business
								Number
BTI09	66		X	ID Code Qualifier	ID	2	2	"49" = State (assigned) Identification Number
BTI10	67		X	ID Code	AN	2	20	License or Permit Number
BTI11	66		X	ID Code Qualifier	ID	2	2	
BTI12	67		X	ID Code	AN	9	15	State assigned Scientare Inclinities
BTI13	353		O	Transaction Set Purpose Code	ID	2	2	Original Filing Options:
								"00" = Original
BTI14	640		О	Transaction Type Code	ID	2	2	Amended Filing Options:

									"6S" = Supplemental "CO" = Corrected
BTI~T6~	BTI~T6~050~47~NCMOTORFUELS~20010523~ABCD~24~516999988~49~1234~SV~xxxxxxxxx~00\								
Syntax No	yntax Notes: If either BTI07 or BTI08 is present, then the other is required.								
		If either	r BTI09	or BTI10 is	present, the	en the othe	r is requi	red.	
	If either BTI11 or BTI12 is present, then the other is required.								
FTA Note	FTA Notes:								

BTI07 must be the FEIN if the taxpayer has one. Submit a SSN only for sole proprietorships that have not been issued a FEIN.

The application of BTI13 and BTI14 are as follows: BTI13 should be used when the taxpayer transmits their initial return (BTI13 should be used without BTI14); BTI14 should be used when the taxpayer transmits modifications (BTI14 should be used without BTI13). This is a recommendation of the Motor Fuel Uniformity Committee, not a requirement of X12. Further clarification of these elements is located below.

Element	Application					
BTI13 [Initial Return]						
"00" = Original	Use "Original" when first attempting to transmit your return to the department whether the return is received or not. Always use "00" until the original return is received.					
"05" - Replace	Use "Replace" when first attempt of transmitted return had corrupted data.					
"15" - Resubmission	Use "Resubmission" when the Department did not receive first attempt of your transmitted return.					
BTI14 [Amended Return]						
"CO" = Corrected	Use "Corrected" when adjusting or correcting original or amended return.					
"6R" - Resubmission	Use "Resubmission" when first attempt to transmit amended return was not received by the Department.					
"6S" = Supplemental	Use "Supplemental" when transmitting new or additional data not included in original or amended return.					
NC Notes: The soft	ware provider code (BIT12) will be assigned by the state.					
Softwar	e vendors should contact the Department's EDI Coordinator (See the Contact Information					
Section)	to request a software provider code.					
Filers w	ho develop their own software may leave the BTI11 and BTI12 blank.					

Tax Fili	Tax Filing Period							
Date/Tir	ne Ref	erence S	egment					Pos. No. 0300
Element	Elem	Sub-Ele	Field	Field Name	Field	Len	gth	Field
ID	Ref#	Ref#	Status		Type	Min	Max	Description
DTM01	374		M	Date/Time Qualifier	ID	3	3	"194" = Tax Period End Date
DTM02	373		X	Date	DT	8	8	"CCYYMMDD" = Tax Filing Period End
DTM03 and DTM04 are not used.								
DTM05	1250		X	Date Time Period Format Qualifier	ID	3	3	"RD8" - Range of Dates
DTM06	1251		X	Date Time Period	AN	17	17	"CCYYMMDD-CCYYMMDD" - Tax Filing
								Period Beginning and Ending Dates.
DTM~194	~2005	1031\						
Syntax No	otes:	At least	one of I	TM02 or DTM05 is required.				
		If either	r DTM05	or DTM06 is present, then the oth	er is re	quired	•	
FTA Notes: If qualifier "194" is used in DTM01, then DTM05 and							re not	used.
		If quali	fier "683	" is used in DTM01, then DTM02 i	s not us	ed.		
NC Notes	:	DTM02Tax Period end date is required						

Confide	Confidential Data								
Tax Info	Tax Information and Amount Segment Pos. No. 0400								
Element	Elem	Sub-Ele	Field	Field Name	Field	Length		Field	
ID	Ref#	Ref#	Status		Type	Min	Max	Description	
TIA01	817		M	Tax Information Code	AN	4	4	"5010" = Confidential Information	
TIA02 is 1	10t used	<u>_</u>							
TIA03	449		X	Fixed Format Information	AN	1	5	User defined:	
								Example: "6103" = IRS 6103B Tax data.	
TIA~501	TIA~5010~~6103\								
Syntax No	Syntax Notes: TIA03 is required.								
FTA Note	TA Notes: This segment is used only between the states and the IRS								

Total Ne	Total Net Reported									
Tax Info	Fax Information and Amount Segment Pos. No. 0400									
Element	Elem	Sub-Ele	Field	Field Name	Field	Len	gth	Field		
ID	Ref#	Ref#	Status		Type Min Max Description			Description		
TIA01	817		M	Tax Information Code	AN	4	4	"5001" = Total Net Reported		
TIA02 and	TIA02 and TIA03 are not used.									
TIA04	380		X	Quantity	R	1	15	Total Number of Net Gallons in Tax Filing		
TIA05	355		M	Unit of Measurement Code	ID	2	2	"GA" = Gallons		
TIA~500	1~~~1	00000~0	GA\							
Syntax No	tes:	TIA04 i	s requir	ed.						
	If TIA05 is present, then TIA04 is required.									
FTA Note	s:	Even th	Even though this value can be calculated, it is included, as a control figure to verify that the amount calculated by							
the Tax Authority is the same as expected by the taxpayer.										
NC Notes:	IC Notes: This is the sum of net gallons (+/-) across all schedules in the tax filing									

	Sequence ID Number Reference Number Pos. No. 0200								
Element	Elem	Sub-Ele	Field	Field Name	Field	Len	gth	Field	
ID	Ref#	Ref#	Status		Type	Min	Max	Description	
REF01	128		M	Reference Identification Qualifier	ID	2	2	"FJ" = Sequence ID Number	
REF02	127		X	Reference Identification	AN	1	9	Sequence Number	
REF03	352		X	Description	AN	1	5	Error Response Code	
REF-55-	00012	34\							
Syntax No	otes:	At least	one of t	he REF02 or REF03 is required.					
FTA Note	TA Notes: This segment is only used when resending to an error reported in the 151 transaction set. REF02 is always required. REF03 is used for responding to an error								

Paymen	t Orde	r Remitt	ance A	dvice				(Required)
Beginnin	ig Segi	ment						Pos. No. 0200
Element	Elem	Sub-Ele	Field	Field Name	Field	Len	gth	Field
ID	Ref#	Ref#	Status		Type	Min	Max	Description
BPR01	305		M	Transaction Handling Code	ID	1	2	"S" = Single Debit Authorization
								"P" = Pre notification
BPR02	782		M	Monetary Amount	R	1	18	Amount of tax payment
BPR03	478		M	Credit/Debit Flag Code	ID	1	1	"D" = Debit
BPR04	591		M	Payment Method Code	ID	3	3	"ACH" = Automated Clearing House
BPR05	812		M	Payment Format Code	ID	3	3	"CCD" = Cash Contration/Disbursement
								"CCP" - Cash Concentration/Disbursement
								— plus Addenda (CCD+)
BPR06 th	rough I	3PR11 arc	not inse	erted by the taxpayer. They are on t	ile with	the pa	arty th	nat creates the ACH Debit transaction. The
taxpayer t	ransmi	ts empty f	ields for	these elements.				
BPR06	506		X/Z	(ODFI) ID Number Qualifier	₩	2	2	"01" - ABA Transit Routing Number and Cheek
								Digits.
BPR07	507		X	(ODFI) Identification Number	AN	3	12	State's Bank Routing and Transit Number
BPR08	569		O/Z	(ODFI) Account Number Qualifier	ID	1	3	"DA" - Demand Deposit
								"SG" = Savings
BPR09	508		X/Z	(ODFI) Account Number	AN	1	35	State's Bank Account Number to be Credited
BPR10	509		0	Originating Company Identifier	AN	10	10	State ID
								Example: Taxing Authority's DUNS Number
BPR11	510		0	Originating Company	O	9	9	Code Identifying Fiscal Agent
		•		Supplemental Code				
BPR12	506		X/Z	(RDFI) ID Number Qualifier	ID	2	2	9
								Digits
BPR13	507		X	(RDFI) Identification Number	AN	3	12	Taxpayer's Bank Routing and Transit Number
BPR14	569		O/Z	(RDFI) Account Number Qualifier	ID	1	3	"DA" - Demand Deposit
								"SG" - Savings
BPR15	508		X/Z	(RDFI) Account Number	AN	1	35	Taxpayer's Bank Accounted to be Debited
BPR16	373		O/Z	Date	DT	8	8	The intended payment effective date
								(CCYYMMDD)
BPR17	1048		O/Z	Business Function Code	ID	1	3	"TAX" = Tax Payment

BPR-S-500-D-	ACH-CCD01-123456789-DA-987654321-20010325-TAX\						
Syntax Notes:	— If either BPR06 or BPR07 is present, then the other is required.						
	— If BPR08 is present, then BPR09 is required.						
If either BPR12 or BPR13 is present, then the other is required.							
	— If BPR14 is present, then BPR15 is required.						
FTA Notes:	This segment should not be mandated by a taxing authority						
	ODFI (Originating Depository Financial Institution) is the bank that creates the ACH transaction. For debit transactions, this is the state's Bank. RDFI (Receiving Depository Financial Institution) is the bank that accepts the ACH transaction. For debit transactions, this is the Taxpayer's Bank.						

Name De	Name Detail										
Name Se	Name Segment Pos. No. 0500										
Element	Elem	Sub-Ele	Field	Field Name	Len	gth	Field				
ID	Ref#	Ref#	Status		Type	Min	Max	Description			
N101	98		M	Entity Identification Code	ID	2	2	"TP" = Primary Taxpayer			
N102	93		X	Name	AN	1	35	Taxpayer Name			
N1~TP~A	BC Dis	tributi	ng\								
Syntax No	Syntax Notes: N102 is required.										
FTA Note	FTA Note: N101: Use "TP" for tax reporting. or "L9" for information reporting.										
NC Notes:	NC Notes: This segment is required										

	Additional Taxpayer Name Detail Additional Name Segment Pos. No. 0600													
Element														
ID	Ref#	Ref#	Status		Type	Min	Max	Description						
N201	93		M	Name	AN	1	35	Taxpayer Name						
N202	93		0	Name	AN	1	35	Taxpayer Name						
N2~ABC	N2~ABC Fuel Company~ABC Station													
Syntax No	Syntax Notes: None													
FTA Note	:	None												

Address Detail											
Address	Address Information Segment Pos. No. 0800										
Element	Elem	Sub-Ele	Field	Field Name	Field	Len	igth	Field			
ID	Ref#	Ref#	Status		Type	Min	Max	Description			
N301	166		M	Address Information	AN	1	35	First Line Street Address			
N302	166		О	Address Information	AN	1	35	Second Line Street Address			
N3~123	Cente	r Street	:~Suit€	e A∖							
Syntax No	Syntax Notes: None										
FTA Note	FTA Note: None										
NC Notes:		This seg	gment is	required							

	City, State, Zip Code Detail										
Location Geographic Segment Pos. No. 0900											
Element	Elem	Sub-Ele	Field	Field Name	Field	Len	gth	Field			
ID	Ref#	Ref#	Status		Type	Min	Max	Description			
N401	19		M	City Name	AN	2	30	Name of City			
N402	156		M	State code or Province	ID	2	2	State or Province Abbreviation			
N403	116		О	Postal (Zip) Code	ID	3	11	ZIP Code, ZIP Plus 4 Code or Foreign Postal code			
N404	26		О	Country	ID	2	3	Country Abbreviation (United States = US)			
N4~Char	lotte	~NC~1234	45-222	2~US\							
Syntax Notes: None											
FTA Note:		None									
NC Notes:		This seg	gment is	required							

General	General Contact Person										
Adminis	Administrative Communications Contact Segment Pos. No. 1000										
Element	Elem	Sub-Ele	Field	Field Name	Field	Len	igth	Field			
ID	Ref#	Ref#	Status		Type	Min	Max	Description			
PER01	366		M	Contact Function Code	ID	2	2	Contact Type Code: "CN" = General Contact			
PER02	93		M	Name	AN	1	35	Contact Name			
PER03	365		X	Communications Number Qualifier	ID	2	2	"TE" = Telephone Number			
PER04	364		X	Communications Number	AN	10	14	Voice Telephone Number			
PER05	365		X	Communications Number Qualifier	ID	2	2	"FX" = FAX Number			
PER06	364		X	Communications Number	AN	10	10	FAX Telephone Number			
PER07	365		X	Communications Number Qualifier	ID	2	2	"EM" = Electronic Mail			
PER08	364		X	Communications Number	AN	1	80	E-mail Address			
PER~CN~	PER~CN~Donna Smith~TE~7015559988~FX~7015559977~EM~DSmith@OilCo.com\										
	Syntax Notes: If either PER03 or PER04 is present, then the other is required. If either PER05 or PER06 is present, then the other is required. If either PER07 or PER08 is present, then the other is required.										
FTA Note		None									
NC Notes	NC Notes: This segment is required.										

EDI Con	EDI Contact Person										
Adminis	trative	Commu	ınicatio	ns Contact Segment	_			Pos. No. 1000			
Element	Elem	Sub-Ele	Field	Field Name	Field	Len	gth	Field			
ID	Ref#	Ref#	Status		Type	Min	Max	Description			
PER01	366		M	Contact Function Code	ID	2	2	Contact Type Code: "EA" = EDI Coordinator			
PER02	93		M	Name	AN	1	35	Contact Name			
PER03	365		X	Communications Number Qualifier	ID	2	2	"TE" = Telephone Number			
PER04	364		X	Communications Number	AN	10	14	Voice Telephone Number			
PER05	365		X	Communications Number Qualifier	ID	2	2	"FX" = FAX Number			
PER06	364		X	Communications Number	AN	10	10	FAX Telephone Number			
PER07	365		X	Communications Number Qualifier	ID	2	2	"EM" = Electronic Mail			
PER08	364		X	Communications Number	AN	1	80	E-mail Address			
PER~EA~	John :	Smith~TE	⊡~7015 !	559988~FX~7015559988~EM~J	Smith@	oilc	o.coi	n \			
Syntax No	tes:			or PER04 is present, then the othe							
	If either PER05 or PER06 is present, then the other is required.										
			r PER07	or PER08 is present, then the othe	r is requ	iired.					
FTA Note		None									
NC Notes:	NC Notes: This segment is required.										

The following segments are required if the mailing address is different than the physical address.

Mailing	Mailing Name Detail										
Name Se	Name Segment Pos. No. 0500										
Element Elem Sub-Ele Field Field Name F							gth	Field			
ID	Ref#	Ref#	Status		Type	Min	Max	Description			
N101	98		M	Entity Identification Code	ID	2	2	"31" = Postal Mailing			
N102	93		X	Name	AN	1	35	Mailing Name			
N1~31~A	N1~31~ABC Company\										
Syntax No	Syntax Notes: N102 is required.										
FTA Note	FTA Note: None										

. ,	Mailing Additional Name Detail									
Audition	Additional Name Segment Pos. No. 0600									
Element	Element Elem Sub Ele Field Field Name Field Length Field									
ID	Ref#	Ref#	Status		Type	Min	Max	Description		
N201	93		M	Name	AN	1	35	Mailing Name		
N202	93		O	Name	AN	1	35	Mailing Name		
N2~ABC	N2-ABC Fuel Company-ABC Subsidiary\									
Syntax No	Syntax Notes: None									
FTA Note	FTA Note: None									

Mailing	Mailing Address Detail										
Address	Address Information Segment Pos. No. 0800										
Element	Element Elem Sub-Ele Field Field Name							Field			
ID	Ref#	Ref#	Status		Type	Min	Max	Description			
N301	166		M	Address Information	AN	1	35	First Line Street Address			
N302	166		О	Address Information	AN	1	35	Second Line Street Address			
N3~123	N3~123 Center Street~P.O Box 17\										
Syntax No	tes:	None									
FTA Note	FTA Note:										

Mailing	Mailing City, State, Zip Code Detail										
Location	Location Geographic Segment Pos. No. 0900										
Element	Elem	Sub-Ele	Field	Field Name	Field	Len	gth	Field			
ID	Ref#	Ref#	Status		Type	Min	Max	Description			
N401	19		M	City Name	AN	2	30	Name of City			
N402	156		M	State code or Province	ID	2	2	State or Province Abbreviation			
N403	116		О	Postal (Zip) Code	ID	3	11	ZIP Code, ZIP Plus 4 Code or Foreign Postal code			
N404	26		О	Country	ID	2	3	Country Abbreviation (United States = US)			
N4~Char	N4~Charlotte~NC~12345-2222~US\										
Syntax No	tes:	None									
FTA Note	:	None									

End of Transaction Set Header

Transaction Set - Terminal Operator Report (TOR)

This TFS loop reports information on the TOR. Transaction detail is reported using the Schedule section of this map.

The TFS loop is repeated when reporting information for each terminal reported. Repeat the FGS loop within the TFS loop for each product reported.

Beginnir	Beginning of Terminal Operator Report										
Tax For	Tax Form Segment Pos. No. 0100										
Element	Element Elem Sub-Ele Field Field Name Field Length						Field				
ID	Ref. #	Ref. #	Status		Type	Min	Max	Description			
TFS01	128		M	Reference Identification Qualifier	ID	2	2	"T2" = Tax Form Code			
TFS02	127		M	Reference Identification	AN	1	6	"TOR" = Terminal Operator Report			
TFS03 and	TFS04	are not use	ed								
TFS05	66		X	ID Code Qualifier	ID	2	2	"TC" = IRS Terminal Code			
TFS06	67		X	ID Code	AN	9	9	IRS Terminal Control Number (TCN)			
TFS~T2~TOR~~~TC~T99NC0000\											
Syntax No	Syntax Notes: If either TFS05 or TFS06 is present, then the other is required.										
FTA Note: None											

Relation	Relationship to the Transaction Information										
Reference	Reference Segment Pos. No. 0200										
Element	Elem	Sub-Ele	Field	Field Name	Field	Len	gth	Field			
ID	Ref.#	Ref. #	Status		Type	Min	Max	Description			
REF01	128		M	Reference Identification Qualifier	ID	2	2	"SU" = Special Processing			
REF02	127		X	Reference Identification	AN	3	3	IRS = IRS Data			
N/A = If not applicable to the IRS											
REF03 No	REF03 Not used										
REF04	C040	128	M	Reference Identification Qualifier	ID	2	2	"S0" - Special Approval (S Zero)			
REF05	C040	127	M	Reference Identification	AN	2	2	State Abbreviation for state which data belongs to.			
REF06	C040	128	X	Reference Identification Qualifier	ID	2	2	"S0" - Special Approval (S Zero)			
REF07	C040	127	X	Reference Identification	AN	2	2	State abbreviation for state which data belongs to.			
REF-SU-N/ASO^NC\											
Syntax Notes: REF02 is required.											
FTA Note	:	REF02,	REF05	and REF07 represent the taxing au	thoritie	s and t	their r	relationship to the information in this TFS loop.			
	REF05 REF07 use the sub-element separator.										

Sequence ID Number Usage

Sequence ID number is a counter used as a reference point when the Department contacts a filer with a question about the EDI file. The first Sequence ID Number within an envelope (ISA/IEA loop) will start at 1. Every subsequent REF within the ISA/IEA loop will be incremented by 1.

Sequenc	Sequence ID Number										
Reference	Reference Number Segment Pos. No. 0200										
Element	ement Elem Sub-Ele Field Field Name Field Length Field										
ID	Ref#	Ref#	Status		Type	Min	Max	Description			
REF01	128		M	Reference Identification Qualifier	ID	2	2	"55" = Sequence ID Number			
REF02	127		X	Reference Identification	AN	1	9	Sequence Number			
REF03	352		X	Description	AN	1	5	Error Response Code			
REF~55~	00000	01\									
Syntax No	Syntax Notes: REF02 is required.										
FTA Note	FTA Notes: REF02 is always required; REF03 is used when responding to an error										
NC Notes: REF03 is not used. See notes on sequence number on page 5-30											

Condition 1 - If an account has no activity; the following REF segment is required. The following Condition 2 DTM and FGS are not used.

No Activity										
Reference Number Segment										
Element	Element Elem Sub-Ele Field Field Name Field Length Field									
ID	Ref#	Ref#	Status		Type	Min	Max	Description		
REF01	128		M	Entity Identification Code	ID	2	2	"BE" = Business Activity		
REF02	127		X	Name	AN	1	1	"1" = No Activity		
REF~BE~	REF~BE~1\									
Syntax No	tes:	REF02	REF02 is required.							
FTA Note:		None								

Condition 2 - If an account has activity; the following DTM and FGS segments are required. The preceding REF is not used. This FGS loop contains inventory information. The FGS loop repeated when the product code value changes.

	Ending Inventory Date (Conditional) Date/Time Reference Segment Pos. No. 0300											
Element	Element Elem Sub-Ele Field Field Name Field Length Field											
ID	Ref#	Ref#	Status		Type	Min	Max	Description				
DTM01	374		M	Date/Time Qualifier	ID	3	3	"184" = Inventory Date				
DTM02	373		X	Date	DT	8	8	"CCYYMMDD"				
DTM~184	DTM~184~20051031\											
Syntax Notes: DTM02 is required.												
FTA Note: None						, and the second						

Total Du	Total Due (Conditional)											
Tax Info	Tax Information and Amount Segment Pos. No. 09											
Element	Elem	n Sub-Ele Field Field Name		Field Name	Field	Len	gth	Field				
ID	Ref. #	Ref. #	Status		Type	Min	Max	Description				
TIA01	C037	817	M	Tax Information ID Number	AN	4	4	"5003" = Total Due				
TIA02	782		X	Monetary Amount	R	1	15	Dollar Amount				
TIA03 is r	TIA03 is not used.											
TIA04	380		X	Quantity	R	1	15	Quantity				
TIA05	C001	355	M	Unit of Measurement Code	ID	2	2	"GA" = Gallons				
TIA~5003	3~~~100	000~GA\										
Syntax No	Syntax Notes: At least one of TIA02 or TIA04 is required.											
	If TIA05 is present, then TIA04 is required.											
NC Notes	:	TIA02 I	Oollar An	nount: Line 9 of the GAS-1204: Ter	rminal (Opera	tor Re	turn				
	TIA04 Gallons is the sum of net gallons on all schedules for the return											

-	Physical Inventory by Product (Conditional)										
Form Group Segment Pos. No. 100											
Element	Elem	Sub-Ele	Field	Field Name	Field	Len	gth	Field			
ID	Ref.#	Ref. #	Status		Type	Min	Max	Description			
FGS01	350		M	Assigned Identification	AN	2	2	"EI" = Ending Inventory			
FGS02	128		X	Reference Identification Qualifier	ID	2	2	"PG" = Product Group			
FGS03	127		X	Reference Identification	AN	3	3	Product Code			
								See Appendix on page D-78			
FGS~EI~	PG~06	5\									
Syntax No	Syntax Notes: If either FGS02 or FGS03 is present, then the other is required.										
FTA Note: None											
NC Notes: Inventory is required for in-state terminals only.											

Sequenc	Sequence ID Number										
Reference Number Segment Pos. No. 0200											
Element	Element Elem Sub-Ele Field Field Name Field Length Field										
ID	Ref#	Ref#	Status		Type	Min	Max	Description			
REF01	128		M	Reference Identification Qualifier	ID	2	2	"55" = Sequence ID Number			
REF02	127		X Reference Identification AN 1 9 S					Sequence Number			
REF03	352		X	Description	AN	1	5	Error Response Code			
REF~55~	00012	34\									
Syntax No	Syntax Notes: REF02 is required.										
FTA Note	FTA Notes: REF02 is always required; REF03 is used when responding to an error										
NC Notes:	NC Notes: REF03 is not used. See notes on sequence number on page 5-30										

Inventor Tax Info		on and A	mount	Segment		(Required if FGS is Used) Pos. No. 1800			
Element	Element Elem Sub-Ele Field Field Name F					Length		Field	
ID	Ref. #	Ref. #	Status		Type	Min	Max	Description	
TIA01	817		M	Tax Information ID Number	AN	4	4	"5002" = Net Physical Inventory	
TIA02 and	TIA03	are not use	ed.						
TIA04	380		X	Quantity	R	1	15	Quantity	
TIA05	355		M	Unit of Measurement Code	ID	2	2	"GA" = Gallons	
TIA~500	TIA~5002~~~10000~GA\								
Syntax No	Syntax Notes: If TIA05 is present, then TIA04 is required.								
FTA Note: Physical Inventory is the only value passed. All other information is derivable from schedules.									

End of FGS loop (Line item detail) End of TFS loop (TOR detail)

Transaction Set - Supplier/Distributor Report (SDR)

This TFS loop reports information on the SDR. Transaction detail is reported using the Summary Information and Schedule sections of this map.

	Beginning of Supplier/Distributor Report Detail										
Tax Form Segment Pos. No. 0100											
Element Elem Sub-Ele Field Field Name Field Length Field											
ID	Ref.#	Ref. #	Status		Type	Min	Max	Description			
TFS01	128		M	Reference Identification Qualifier	ID	2	2	"T2" = Tax Form Code			
TFS02	127		M	Reference Identification	AN	1	6	"SDR" = Supplier/Distributor Report			
TFS~T2~	SDR\										
Syntax No	Syntax Notes: None										
FTA Note: The TFS loop is used once when reporting information for the SDR. Repeat the FGS loop within the TFS lo							epeat the FGS loop within the TFS loop for				
each product reported.								•			

Relation	Relationship to the Transaction Information											
Reference	Reference Segment Pos. No. 0200											
Element	Elem	Sub-Ele	Field	Field Name	Field	Ler	igth	Field				
ID	Ref. #	Ref. #	Status		Type	Min	Max	Description				
REF01	128		M	Reference Identification Qualifier	ID	2	2	"SU" = Special Processing				
REF02	127		X	Reference Identification	AN	3	3	IRS = IRS Data				
	N/A = If not applicable to the IRS											
REF03 No	REF03 Not used											
REF04	C040	128	M	Reference Identification Qualifier	ID	2	2	"S0" = Special Approval (S Zero)				
REF05	C040	127	M	Reference Identification	AN	2	2	State Abbreviation for state which data belongs to.				
REF06	C040	128	X	Reference Identification Qualifier	ID	2	2	"S0" - Special Approval (S Zero)				
REF07	C040	127	X	Reference Identification	AN	2	2	State abbreviation for state which data belongs to.				
REF~SU~	REF-SU-N/ASO^NC\											
Syntax No	tes:	At least	one of F	REF02 or REF03 is required.								
FTA Note	FTA Note: REF02, REF05 and REF07 represent the taxing authorities and their relationship to the information in this TFS loop.											
	REF05 REF07 use the sub-element separator.											

-	Sequence ID Number Reference Number Segment Pos. No. 0200										
Element	Element Elem Sub-Ele Field Field Name Field Length Field										
ID	Ref#	Ref#	Status		Type	Min	Max	Description			
REF01	128		M	Reference Identification Qualifier	ID	2	2	"55" = Sequence ID Number			
REF02	127		X	Reference Identification	AN	1	9	Sequence Number			
REF03	352		X	Description	AN	1	5	Error Response Code			
REF~55~	00012	34\									
Syntax No	Syntax Notes: REF02 is required.										
FTA Note	FTA Notes: REF02 is always required; REF03 is used when responding to an error										
NC Notes: REF03 is not used. See notes on sequence number on 5-30											

Condition 1 - If an account has no activity this segment is required. The Condition 2 DTM, TIA and FGS Loop are not used.

No Activity Reference Number Segment											
Reference	Reference Number Segment										
Element	Element Elem Sub-Ele Field Field Name Field Length Fie										
ID	Ref#	Ref#	Status		Type	Min	Max	Description			
REF01	128		M	Entity Identification Code	ID	2	2	"BE" = Business Activity			
REF02	127		X	Name	AN	1	1	"1" = No Activity			
REF~BE~	REF~BE~1\										
Syntax Notes: REF02 is required.											
FTA Note	FTA Notes:										

Condition 2 – If an account has activity; at least the TIA (Total Due) segment is required. The Condition 1 REF is not used. The FGS loop contains inventory information by product. The FGS loop repeats when the product code value changes.

Ending I	Ending Inventory Date (Conditional)									
Date/Time Reference Segment Pos. No. 0300										
Element Elem Sub-Ele Field Field Field Name Field Length Field										
ID	Ref#	Ref#	Status		Type	Min	Max	Description		
DTM01	374		M	Date/Time Qualifier	ID	3	3	"184" = Inventory Date		
DTM02	373		X	Date	DT	8	8	"CCYYMMDD"		
DTM~184	DTM-184~20051031\									
Syntax Notes: DTM02 is required.										
FTA Notes: Use this segment when reporting ending inventory in the FGS Loop for the supplier/distributor.										

Total Du	Total Due (Conditional)										
Tax Information and amount Segment Pos. No. 0920											
Element	Elem	Sub-Ele	Field	Field Name	Field	Len	gth	Field			
ID	Ref.#	Ref. #	Status		Type	Min	Max	Description			
TIA01	817		M	Tax Information ID Number	AN	4	4	"5003" = Total Due			
TIA02	782		X	Monetary Amount	R	1	15	Dollar Amount			
TIA03 is r	ot used.										
TIA04	380		X	Quantity	R	1	15	Quantity			
TIA05	355		M	Unit of Measurement Code	ID	2	2	"GA" = Gallons			
TIA~500	3~153	.75~~250	000~GA	\							
Syntax No	otes:	At least	one of T	TIA02 or TIA04 is required.							
	If TIA05 is present, then TIA04 is required.										
FTA Note	FTA Notes: Total Due is passed as a check value and represents dollars and/or quantity.										
NC Notes: Formatting of TIA02:											
		T	IA02 is t	he total amount due from Line 23 of	of GAS-	1202:	Motor	Fuel Supplier Tax Return			
	TIA04 is the sum of net gallons on all schedules for the return										

	Physical Inventory by Product (Conditional) Form Group Segment Pos. No. 1000										
Element	lement Elem Sub Ele Field Field Name Field Length Field						Field				
ID	Ref.#	Ref. #	Status		Type	Min	Max	Description			
FGS01	350		M	Assigned Identification	AN	2	2	"EI" = Ending Inventory			
FGS02	128		X	Reference Identification Qualifier	ID	2	2	"PG" = Product Group			
FGS03	127		X	Reference Identification	AN	3	3	Product Code			
FGS-EI-	FGS-EI-PG-065\										
Syntax No	Syntax Notes: If either FGS02 or FGS03 is present, then the other is required.										
FTA Notes: This FGS allows looping to report Inventory by product. Repeat this loop (a single TIA per FGS) a							oop (a single TIA per FGS) as many times				
-	as needed to complete reporting requirements.										

-	Sequence ID Number Reference Number Segment Pos. No. 0200										
Element	Elem	Sub-Ele	Field	Field Name	Field	Len	igth	Field			
ID.	Ref#	Ref#	Status		Type	Min	Max	Description			
REF01	128		M	Reference Identification Qualifier	ID	2	2	<u>"55" - Sequence ID Number</u>			
REF02	127		X	Reference Identification	AN	1	9	Sequence Number			
REF03	352		X	Description	AN	1	5	Error Response Code			
REF~55~	REF-55-0001234\										
Syntax No	Syntax Notes: REF02 is required.										
FTA Notes: REF02 is always required; REF03 is used when responding to an error											
NC Notes:	NC Notes: REF03 is not used. See notes on sequence number on page 5-30										

	Inventory (Required if FGS is Used) Tax Information and Amount Segment Pos. No. 1800										
Element Elem Sub Ele Field Field Name						Length		Field			
ID	Ref. #	Ref. #	Status		Type	Min	Max	Description			
TIA01	817		M	Tax Information ID Number	AN	4	4	"5002" = Net Physical Inventory			
TIA02 - T	TIA02 - TIA03 are not used.										
TIA04	380		X	Quantity	R	1	15	Quantity			
TIA05	355		M	Unit of Measurement Code	ID	2	2	"GA" - Gallons			
TIA~500	TIA-500225000-GA\										
Syntax No	tes:	TIA04 i	TIA04 is required.								
	If TIA05 is present, then TIA04 is required.										
FTA Note	FTA Notes: Physical Inventory is the only value passed in this loop. All other information is derivable from schedules.										

End of FGS loop (Line item detail) End of TFS loop (SDR detail)

<u>Transaction Set – Transporter Report (CCR)</u>

This TFS loop reports information on the CCR. Transaction detail is reported using the Summary and Schedule section of this map.

	Beginning of Report Tax Form Segment Pos. No. 0100									
Element	Element Elem Sub-Ele Field			Field Name	Field	Len	gth	Field		
ID	Ref.#	Ref. #	Status		Type	Min	Max	Description		
TFS01	128		M	Reference Identification Qualifier	ID	2	2	"T2" = Tax Form Code		
TFS02	127		M	Reference Identification	AN	1	6	CCR – Transporter Report		
TFS~T2~CCR\										
Syntax No	Syntax Notes:		<u> </u>			·				

Relation	Relationship to the Transaction Information									
Reference Segment Pos. No. 0200										
Element	Elem	Sub-Ele	Field	Field Name	Field	Ler	igth	Field		
ID	Ref.#	Ref. #	Status		Type	Min	Max	Description		
REF01	128		M	Reference Identification Qualifier	ID	2	2	"SU" = Special Processing		
REF02	127		X	Reference Identification	AN	3	3	IRS = IRS Data		
								N/A = If not applicable to the IRS		
REF03 No	t used									
REF04-01	C040	128	M	Reference Identification Qualifier	₩	2	2	"S0" = Special Approval (S Zero)		
REF04-02	C040	127	M	Reference Identification	AN	2	2	State Abbreviation for state which data belongs to.		
REF04-03	C040	128	X	Reference Identification Qualifier	ID	2	2	"S0" = Special Approval (S Zero)		
REF04-04	C040	127	X	Reference Identification	AN	2	2	State abbreviation for state which data belongs to.		
REF-SU-	REF-SU-IRSSO-MT\									
Syntax No	Syntax Notes: REF02 is required.									
FTA Note: REF02, REF04 02 and REF04 04 represent the taxi							s and	their relationship to the information in this TFS		
		loop.		_	_					
		REF05	REF07	use the sub-element separator.						

Sequence Number											
Reference Number Segment Pos. No. 0200											
Element	Elem	Sub-Ele	Field	Field Name	Field	Length		Field			
ID	Ref#	Ref#	Status		Type	Min	Max	Description			
REF01	128		M	Reference Identification Qualifier	ID	2	2	"55" = Sequence Number			
REF02	127		X	Reference Identification	AN	1	9	Sequence Number			
REF03	352		X	Description	AN	1	5	Error Response Code			
REF~55~	0001234	! \									
Syntax No	otes:	At least	one of F	REF02 or REF03 is required.							
FTA Note	FTA Note: This segment is used to identify information for error processing. This segment can be generated by the filer when										
	first filling to assist in identifying information or when responding to an error reported.										
	REF02 is always required. REF03 is used for responding to an error.										

Condition 1 – If an account has no activity this segment is required. The Condition 2 DTM and FGS are not used.

No Activ	No Activity										
Reference	Reference Number Segment										
Element Elem Sub-Ele Field Field Name Fi					Field	Length		Field			
ID	Ref#	Ref#	Status		Type	Min	Max	Description			
REF01	128		M	Entity Identification Code	ID	2	2	"BE" = Business Activity			
REF02	127		X	Name	AN	1	1	"1" = No Activity			
REF~BE~	REF~BE~1\										
Syntax No	Syntax Notes: REF02 is required.										
FTA Note	FTA Note: If an account has no activity, this segment is required.										

Condition 2 – If an account has activity; at least the TIA (Total Delivered) is required. The Condition 1 REF is not used.

Total Du	ıe/Trai	nsported						(Conditional)			
Tax Info	Fax Information and amount Segment Pos. No. 0920										
Element	Elem	Sub-Ele	Field	Field Name	Field	Len	gth	Field			
ID	Ref. #	Ref. #	Status		Type	Min	Max	Description			
TIA01	C037	817	M	Tax Information ID Number	AN	4	4	"5004" = Total Net Transported			
TIA02	782		X Monetary Amount R 1 15 Dollar Amount								
TIA03 is n	ΓΙΑ03 is not used.										
TIA04	380		X	Quantity	antity R 1 15 Quantity						
TIA05	C001	355	M	Unit of Measurement Code	ID	2	2	"GA" = Gallons			
TIA~5003	~~~100	000~GA\									
Syntax No	tes:	At least	one of T	TIA02 or TIA04 is required.							
	If TIA05 is present, then TIA04 is required.										
FTA Note	FTA Notes: Total Transported is passed as a check value and represents quantity.										
NC Notes:	NC Notes: Dollar Amount: Line 5 of GAS-1301 Transporter Return										
	TIA04 Gallons is the sum of net gallons on all schedules for the return										

End of FGS loop (Line item detail) End of TFS loop (detail)

Summary Information

This TFS loop reports summary information. This TFS loop is used in combination with the SDR report.

Summary information is used when the information cannot be derived from the schedule details. This TFS loop repeats when one of the following values changes: TFS02 Summary Code, TFS04 Product Code.

If there are no transactions to report in this filing, it is not necessary to transmit a Summary Information TFS loop.

Beginnii	Beginning of Summary Information									
Tax For	Tax Form Segment Pos. No. 0100									
Element	Elem	Sub-Ele	Field	Field Name	Field	Len	igth	Field		
ID	Ref. #	Ref. #	Status		Type	Min	Max	Description		
TFS01	128		M	Reference Identification Qualifier	ID	2	2	"T3" = Tax Schedule Code		
TFS02	127		M	Reference Identification	AN	1	6	TFS02 Summary Code "S02" Total Amount Due "S02A" Tax "S02C" Inspection Fee "S03A" Tax Credit (Adjustments) "S03A01" Administrative Discount "S03B02" Inspection Fee Tare Allowance "S03C" Road Tax Tare Allowance		
TFS03	128		X	Reference Identification Qualifier	ID	2	2	"PG" = Product Group		
TFS04	127		X	Reference Identification	AN	3	3	Product Code See appendix D		
TFS05	66		X	Identification Code Qualifier	ID	2	2	"94" = Mode		
TFS06 67 X Identification Code AN 2 2 "CE" = Transaction Type Mode Code										
TFS~T3~S02A~PG~065~94~CE\										
2	Syntax Notes: If either TFS03 or TFS04 is present, then the other is required. If either TFS05 or TFS06 is present, then the other is required.									
	FTA Notes: None									
NC Notes	•	None								

Relation	ship to	the Tra	nsactio	n Information					
Reference Segment Pos. No. 0200									
Element	Elem	Sub-Ele	Field	Field Name	Field	Len	gth	Field	
ID	Ref. #	Ref. #	Status		Type	Min	Max	Description	
REF01	128		M	Reference Identification Qualifier	ID	2	2	"SU" = Special Processing	
REF02	127		X	Reference Identification	AN	3	3	IRS = IRS Data	
	N/A = If not applicable to the IRS								
REF03 Not used									
REF04	C040	128	M	Reference Identification Qualifier	ID	2	2	"S0" - Special Approval (S Zero)	
REF05	C040	127	M	Reference Identification	AN	2	2	State Abbreviation for state which data belongs to.	
REF06	C040	128	X	Reference Identification Qualifier	₩	2	2	"S0" - Special Approval (S Zero)	
REF07	C040	127	X	Reference Identification	AN	2	2	State abbreviation for state which data belongs to.	
REF-SU-	REF-SU-N/ASO^NC\								
Syntax No	Syntax Notes: At least one of REF02 or REF03 is required.								
FTA Note	FTA Notes: REF02, REF05 and REF07 represent the taxing authorities and their relationship to the information in this TFS loop.							elationship to the information in this TFS loop.	
	REF05 REF07 use the sub-element separator.								

Sequenc	Sequence ID Number									
Referen	Reference Number Segment Pos. No. 0200									
Element	Elem	Sub-Ele	Field	Field Name	Field	Len	gth	Field		
ID	Ref#	Ref # Status Type Min Max Description						Description		
REF01	128		M Reference Identification Qualifier ID 2 2 "55" = Sequence ID Number							
REF02	127		X Reference Identification AN 1 9 Sequence Number					Sequence Number		
REF03	352		X	Description	AN	1	5	Error Response Code		
REF~55~	00012	34\								
Syntax No	Syntax Notes: REF02 is required.									
FTA Note	'A Notes: REF02 is always required; REF03 is used when responding to an error									
NC Notes	:	REF03 is not used. See notes on sequence number on page 5-30								

	Summary Data								
Forms Group Segment Element Elem Sub-Ele Field Field Name Field Length Field Field									
ID	Ref. #	Ref. #	Status		Type	Min	Max	Description	
FGS01	350		M	Assigned Identification	AN	1	1	"S" = Schedule Summary	
FGS~S\				-				•	
Syntax No	tes:	None							
FTA Note	s:	None							

Sequenc	Sequence ID Number									
	Reference Number Segment Pos. No. 0200									
Element	Elem	Sub-Ele	Field	Field Name	Field	Len	gth	Field		
ID	Ref#	Ref#	ef # Status Type Min Max Description							
REF01	128		M Reference Identification Qualifier ID 2 2 "55" = Sequence ID Number							
REF02	127		X	Reference Identification	AN	1	9	Sequence Number		
REF03	352		X	Description	AN	1	5	Error Response Code		
REF~55~	00012	34\								
Syntax No	Syntax Notes: REF02 is required.									
FTA Note	FTA Notes: REF02 is always required; REF03 is used when responding to an error									
NC Notes:	NC Notes: REF03 is not used. See notes on sequence number on page 5-30									

Informa	nformation									
Tax Information and Amount Segment Pos. No. 180										
Element	Elem	Sub-Ele	Field	Field Name	Field	Ler	gth	Field		
ID	Ref. #	Ref. #	Status		Type	Min	Max	Description		
TIA01	817		M	Tax Information ID Number	AN	4	4	TIA Code		
								"5005" = Net		
TIA02	782		X	Monetary Amount	R	1	15	Dollar Amount		
TIA03 are not used.										
TIA04	380		X	Quantity	R	1	15	Quantity		
TIA05	355		M	Unit of Measurement Code	ID	2	2	"GA" = Gallons		
TIA~5005~~~25000~GA\ or TIA~5005~1475.63\										
Syntax Notes: At least one of TIA02 or TIA04 is required.										
If TIA05 is present, then TIA04 is required.										
FTA Note	es:	None								

Interest	Interest								
Tax Info	rmatio	on and A	mount	Segment			Pos. No. 1800		
Element Elem Sub-Ele Field Field Name Field Length						Field			
ID	Ref. #	Ref. #	Status		Type	Min	Max	Description	
TIA01	C037	817	M	Tax Information ID Number	AN	4	4	"5008" = Interest	
TIA02	782		X	Monetary Amount	R	1	15	Dollar Amount	
TIA~500	TIA~5008~500\								
Syntax No	Syntax Notes: TIA02 is required.								
FTA Note	FTA Notes: None								

Penalty	·									
Tax Info	rmatio	on and A	mount	Segment				Pos. No. 1800		
Element	Element Elem Sub-Ele Field Field Name Field Length				Field					
ID	Ref. #	Ref. #	Status		Type	Min	Max	Description		
TIA01	C037	817	M	Tax Information ID Number	AN	4	4	"5009" = Penalty		
TIA02	782		X	Monetary Amount	R	1	15	Dollar Amount		
TIA~500	TIA~5009~200\									
Syntax No	Syntax Notes: TIA02 is required.									
FTA Notes: None										

End of FGS loop (Line item detail) End of TFS loop (SDR detail)

North Carolina Summary Mapping

Gas-1202 Motor Fuel Supplier Return

TFS02 Summary Code: S03C Road Tax Tare Allowance	[Summary by Primary Product Code] (Page 1, Line 10 of return) TIA Code: 5005
TFS02 Summary Code: S03B02 Inspection Tax Tare Allowance	[Summary by Primary Product Code] (Page 1, Line 14 of return) TIA Code: 5005
TFS02 Summary Code: S02A Motor Fuel Tax Due	[Summary by Primary Product Code] (Page 1, Line 16 of return) TIA Code: 5005
TFS02 Summary Code: S02C Inspection Fees	[Summary by Primary Product Code] (Page 1, Line 17 of return) TIA Code: 5005
Administrative Discount	[Summary by Primary Product Code] (Page 1, Line 18 of return) TIA Code: 5005 cross all product codes may not exceed \$8,000.00)
TFS02 Summary Code: S03A Adjustments	[Summary by Primary Product Code] (Page 1, Line 19 of return) TIA Code: 5005
TFS02 Summary Code: S02 Total Amount Due (Required) Penalty (Required) Interest (Required)	(Page 1, Line 23 of return) TIA Code: 5005 (Page 1, Line 21 of return) TIA Code: 5009 (Page 1, Line 22 of return) TIA Code: 5008

Gas-1204 Motor Fuel Terminal Operator Return

TFS02 Summary Code: S02

Penalty (Required) (Page 1, Line 9 of return) TIA Code: 5009

Gas-1301 Motor Fuel Transporter Return

TFS02 Summary Code: S02

Penalty (Required) (Page 1, Line 5 of return) TIA Code: 5009

Product Code Specifications

Gas-1202 Motor Fuel Supplier Return

When reporting summary by product, summarize values and report using the primary product code for the column as shown in the following table:

Column	Primary Product Code
Gasoline	065
Undyed Diesel	160
Dyed Diesel	226
Undyed Kerosene	142
Dyed Kerosene	072
Jet Fuel	130
Aviation Gasoline	125

Note: Summary segments are required as indicated above and for any value less than or equal to zero. However, summary segments are not required with a "No Activity" filing.

Schedules

This TFS loop begins the schedule detail. It repeats when one of the following values change:

Tax Form Code, Schedule Code, Mode Code, Product Code, Origin, Position Holder, Seller, Consignor, Carrier, Buyer, or Destination.

If there are no transactions to report in this filing, it is not necessary to transmit a Schedules TFS loop. You must indicate no activity in the TOR, SDR and/or CCR sections of this map.

Beginnir	Beginning of Schedules										
Tax For	m Segi	nent						Pos. No. 0100			
Element	Elem	Sub-Ele	Field	Field Name	Field	Len	gth	Field			
ID	Ref.#	Ref. #	Status		Type	Min	Max	Description			
TFS01	128		M	Reference Identification Qualifier	ID	2	2	"T3" = Tax Schedule Code			
TFS02	127		M	Reference Identification	AN	1		Schedule Type Code See schedule code list in Appendix on page C-77			
TFS03	128		X	Reference Identification Qualifier	ID	2	2	"PG" = Product Group			
TFS04	127		X	Reference Identification	AN	3	_	Product Code See Product Codes in Appendix on page D-78			
TFS05	66		X	Identification Code Qualifier	ID	2	2	"94" = Mode			
TFS06	67		X	Identification Code	AN	2	2	Transaction Type Mode Code See Code List in Appendix on page F-82			
TFS~T3~	TFS~T3~1~PG~065~94~J \										
Syntax No	Syntax Notes: If either TFS03 or TFS04 is present, then the other is required. If either TFS05 or TFS06 is present, then the other is required.										
FTA Note	s:	None									

Relation	ship to	the Tra	nsactio	n Information								
Reference	Reference Segment Pos. No. 0200											
Element	Element Elem Sub-Ele Field Field Field Name							Field				
ID	Ref.#	Ref. #	Status		Type	Min	Max	Description				
REF01	128		M	Reference Identification Qualifier	ID	2	2	"SU" = Special Processing				
REF02	127		X	Reference Identification	AN	3	3	IRS = IRS Data				
	N/A = If not applicable to the IRS											
REF03 No	et used											
REF04	C040	128	M	Reference Identification Qualifier	ID	2	2	"S0" = Special Approval (S Zero)				
REF05	C040	127	M	Reference Identification	AN	2	2	State Abbreviation for state which data belongs to.				
REF06	C040	128	X	Reference Identification Qualifier	ID	2	2	"S0" - Special Approval (S Zero)				
REF07	C040	127	X	Reference Identification	AN	2	2	State abbreviation for state which data belongs to.				
REF-SU-	N/A	SO^NC\										
Syntax No	tes:	REF02	is requir	ed.								
FTA Note	s:	REF02,	REF05	and REF07 represent the taxing au	thoritie	s and	their r	elationship to the information in this TFS loop.				
		REF05	REF07	⁷ use the sub-element separator.								

Sequenc	Sequence ID Number										
Reference	Reference Number Segment Pos. No. 0200										
Element	t Elem Sub-Ele Field Field Name Field Length							Field			
ID	Ref#	Ref#	Status		Type	Min	Max	Description			
REF01	128		M	Reference Identification Qualifier	ID	2	2	"55" = Sequence ID Number			
REF02	127		X	Reference Identification	AN	1	9	Sequence Number			
REF03	352		X	Description	AN	1	5	Error Response Code			
REF~55~	00012	34\									
Syntax No	Syntax Notes: REF02 is required.										
FTA Note	FTA Notes: REF02 is always required; REF03 is used when responding to an error										
NC Notes:	NC Notes: REF03 is not used. See notes on sequence number on page 5-30										

For Point of Origin/Terminal: (One of the following Options is Required)

Use Option 1 when the origin has an IRS TCN.

Use Option 2 when the origin does not have an IRS TCN.

Use Option 3 when the state requires an origin facility ID (currently used by the state of Florida).

Option 1

Point of	Origin	1						(One of the two options is used)		
Name Se	egment	1	_	_	_	_		Pos. No. 0500		
Element	lement Elem Sub-Ele		Field	Field Name	Field	Len	gth	Field		
ID	Ref.#	Ref. #	Status		Type	Min	Max	Description		
N101	98		M	Entity Identification Code	ID	2	2	"OT" = Origin Terminal		
N102 is no	ot used.									
N103	66		X	Identification Code Qualifier	ID	2	2	"TC" = IRS Terminal Code		
N104	67		X	Identification Code	AN	9	9	IRS Terminal Code (Code list is located at		
								www.irs.gov/bus_info/excise/index.html)		
N1~OT~~	TC~T56	2NG0000,	\							
Syntax No	tes:	N103 is	required	l.						
		If either	r N103 o	r N104 is present, then the other is	require	d.				
FTA Note	s:	None								
NC Notes:	NC Notes: Origin Terminal (Option 1) is required when the origin has an IRS TCN									
Origin Terminal (Option 1) is required for all Termina										
	Origin Terminal (Option 1) is required for Supplier Schedule 6X – Gallons exchanged between licensed supplier									
			-	al for Terminal Operator Receipts						
		Either origin option 1 or origin option 2 is required for all other schedules								

Option 2

Point of	Point of Origin (One of the two options is used)										
Name Segment 1 Pos. N											
Element Elem Sub-Ele Field Field Name						Len	gth	Field			
ID	Ref. #	Ref. #	Status		Type	Min	Max	Description			
N101	98		M	Entity Identification Code	ID	2	2	"SF" = Ship From			
N102	93		X	Name	AN	2	2	Origin State Abbreviation			
N1~SF~N	C\										
Syntax No	Syntax Notes: N102 is required.										
FTA Notes: None											
NC Notes: Either origin option 1 or origin option 2 is required for all schedules											

Point of	Point of Origin									
Name Se	Name Segment 1 Pos. No. 0500									
Element	Element Elem Sub-Ele Field Field Na			Field Name	Field	Length		Field		
ID	Ref. #	Ref. #	Status		Type	Min	Max	Description		
N401	19		M	City Name	AN	2	30	Name of City		
N402	156		О	State or Province Code	ID	2	2	State or Providence Abbreviation		
N403	116		Đ	Postal Code	ID	3	11	ZIP or ZIP plus 4 Code		
N4~Selm	a~NC\									
Syntax No	otes:	None								
FTA Note	FTA Notes:									
NC Notes:	:	Include	this segr	ment when using origin option 2.						

Option 3

Point of	Point of Origin (One of the three options is used)										
Name Segment 1 Pos. No. 0500											
Element Elem Sub Ele Field Field Field Name Field							igth	Field			
ID	Ref.#	Ref. #	Status		Type	Min	Max	Description			
N101	98		M	Entity Identification Code	ID.	2	2	"WO" - Storage Facility at Origin			
N102 is no	ot used.										
N103	66		X	Identification Code Qualifier	ID	2	2	"FA" = Facility Identification			
N104	67		X	Identification Code	AN	2	20	Facility/License Number			
N1~WO~~	FA~12	3456\									
Syntax No	Syntax Notes: N103 is required.										
	If either N103 or N104 is present, then the other is required.										
FTA Note	FTA Notes: None										

Seller In	forma	tion										
Name Se	Name Segment 2 Pos. No. 0500											
Element	Elem	Sub-Ele	Field	Field Name	Field	Ler	gth	Field				
ID	Ref. #	Ref. #	Status		Type	Min	Max	Description				
N101	98		M	Entity Identification Code	ID	2	2	"SE" = Selling Party				
N102	93		X	Name	AN	1	35	Seller's Name				
N103	66		X	Identification Code Qualifier	ID	2	2	"24" = FEIN				
								"34" = SSN				
								"50" = BN – Canadian Business Number				
N104	67		X	Identification Code	AN	9	18	Seller's FEIN or SSN or BN + 2 character suffix				
N1~SE~F	uel I	nc~24~5	166699	9901\								
Syntax No	otes:	At least	one of N	V102 or N103 is required.								
If either N103 or N104 is present, then the other is required.												
FTA Note	s:	None										
NC Notes	NC Notes:		Required for Supplier Receipt Schedules									
		Require	Required for Transporter Schedules									
		FEIN or	SSN or	BN + 2 character suffix is the Acco	ount Nu	mber a	as refle	ected in the NC Motor Fuels Tax Master Bulletin.				

Position	Position Holder Information or Delivering Exchange Party Information										
Name So	Name Segment 3 Pos. No. 0500										
Element	Elem	Sub-Ele	Field	Field Name	Field	Length		Field			
ID	Ref.#	Ref. #	Status		Type	Min	Max	Description			
N101	98		M	Entity Identification Code	ID	2	2	"ON" = Position Holder			
N102	93		X	Name	AN	1	35	Position Holder's Name			
N103	66		X	Identification Code Qualifier	ID	2	2	"24" = FEIN			
								"34" = SSN			
								"50" = BN – Canadian Business Number			
N104	67		X	Identification Code	AN	9	18	Position Holder's FEIN or SSN or BN + 2			
								character suffix			
N1~ON~A	BC Fue	e1~24~51	L688888	3802\							
Syntax No	otes:	At least	one of N	V102 or N103 is required.							
		If either	r N103 o	r N104 is present, then the other is	s require	d.					
FTA Notes: None											
NC Notes:		Require	ed for Te	rminal Operator Receipt Schedul	es						
		-		rminal Operator Disbursement S							
		FEIN or	· SSN or	BN + 2 character suffix is the Acc	ount Nu	mber a	s refle	ected in the NC Motor Fuels Tax Master Bulletin.			

Receivin	Receiving Exchange Party Information										
	Name Segment 3 Pos. No. 0500										
Element	Elem	Sub-Ele			igth	Field					
ID	Ref.#	Ref. #	Status		Type	Min	Max	Description			
N101	98		M	Entity Identification Code	ID	2	2	"EC" = Position Holder			
N102	N102 93 X Name AN 1 35 Position Holder's Name or Control Name (Firs										
								position of tax payer business name)			
N103	66		X	Identification Code Qualifier	ID	2	2	<u>"24" = FEIN</u>			
								<u>"34" = SSN</u>			
								"FI" = Federal Taxpayer 637 ID Number			
								"50" = BN Canadian Business Number			
N104	67		X	Identification Code	AN	9	18	Position Holder's FEIN or SSN or IRS 637			
	Number or BN										
N1~EC~A	N1~EC~ABC Fuel~24~5168888888\										
Syntax No	Syntax Notes: At least one of N102 or N103 is required.										
	If either N103 or N104 is present, then the other is required.										
FTA Note	s:	None									

Person I	Hiring	Carrier	(Consig	nor)								
Name Segment 4 Pos. No. 0500												
Element	ement Elem S		Field	Field Name	Field	Len	gth	Field				
ID	Ref.#	Ref. #	Status		Type	Min	Max	Description				
N101	98		M	Entity Identification Code	ID	2	2	"CI" = Consignor (Person Hiring the Carrier)				
N102	93		X	Name	AN	1	35	Consignor Name				
N103	66		X	Identification Code Qualifier	ID	2	2	"24" = FEIN "34" = SSN "50" = BN - Canadian Business Number				
N104	67		X	Identification Code	AN	9	18	Consignor's (Person Hiring the Carrier) FEIN or SSN or BN + 2 character suffix				
N1~CI~A	BC Di	stributi	ing~24	-5167777701\								
Syntax Notes: At least one of N102 or N103 is required. If either N103 or N104 is present, then the other is required.												
FTA Note	es:	None	None									
NC Notes: Required for Transporter schedules FEIN or SSN or BN + 2 character suffix is the Account Number as reflected in the NC Motor Fuels Tax Ma							ected in the NC Motor Fuels Tax Master Bulletin.					

Carrier Information											
Name Segment 5 Pos. No. 0500											
Element	Elem	Sub-Ele	Field	Field Name	Field	Len	gth	Field			
ID	Ref.#	Ref. #	Status		Type	Min	Max	Description			
N101	98		M	Entity Identification Code	ID	2	2	"CA" = Carrier Name			
N102	93		X	Name	AN	1	35	Carrier Name			
N103	66		X	Identification Code Qualifier	ID	2	2	"24" = FEIN			
								"34" = SSN			
								"50" = BN – Canadian Business Number			
N104	67		X	Identification Code	AN	9	18	Carrier's FEIN or SSN or BN + 2 character suffix			
N1~CA~X	YZ Tr	ucking~2	24~515	5151501\							
Syntax No	otes:	At least	one of N	1102 or N103 is required.							
If either N103 or N104 is present, then the other is required.											
FTA Note	es:	None	None								
NC Notes	:	Require	ed for all	schedules							
		FEIN or	· SSN or	BN + 2 character suffix is the Acco	unt Nu	mber a	s refle	ected in the NC Motor Fuels Tax Master Bulletin			

Buyer/C	onsign	ee Infor	mation								
Name So	egment	6						Pos. No. 0500			
Element	Elem	Sub-Ele	Field	Field Name	Field	Len	gth	Field			
ID	Ref.#	Ref. #	Status		Type	Min	Max	Description			
N101	98		M	Entity Identification Code	ID	2	2	"BY" = Buying Party (Purchaser/Consignee)			
N102	93		X	Name	AN	1	35	Buyer Name			
N103	66		X	Identification Code Qualifier	ID	2	2	"24" = FEIN "34" = SSN "50" = BN – Canadian Business Number			
N104	67		X	Identification Code	AN	9	18	Purchaser's FEIN or SSN or BN + 2 character suffix			
N1~BY~O	il Pu	rchaser	~24~51	722222202\							
Syntax Notes: At least one of N102 or N103 is required. If either N103 or N104 is present, then the other is required.											
FTA Note	es:	None									
NC Notes: Required for Supplier Disbursement and Transporter Schedules FEIN or SSN or BN + 2 character suffix is the Account Number as reflected in the NC Motor Fuels Tax Maste						ected in the NC Motor Fuels Tax Master Bulletin.					

For Point (Address) of Delivery/Destination: (One of the following Options is Required)

Use Option 1 when the destination has an IRS TCN.

Use Option 2 when the destination does not have an IRS TCN.

Use Option 3 when the state requires a destination facility ID (currently used by the state of Florida).

Option 1

Point of	Destin	ation						(One of the two options is used)
Name Se	egment	t 7						Pos. No. 0500
Element	Elem	Sub-Ele	Field	Field Name	Field	Len	gth	Field
ID	Ref. #	Ref. #	Status		Type	Min	Max	Description
N101	98		M	Entity Identification Code	ID	2	2	"DT" = Destination Terminal
N102 is no	ot used.							
N103	66		X	Identification Code Qualifier	ID	2	2	"TC" = IRS Terminal Code
N104	67		X	Identification Code	AN	9	9	IRS Terminal Code (Code list is located at www.irs.gov/bus_info/excise/index.html)
N1~DT~~	TC~T5	enc0000,	\					
Syntax No	otes:	N103 is	required	l.				
		If either	r N103 o	r N104 is present, then the other is	require	d.		
FTA Notes: None								
NC Notes:	:	Destina	tion Teri	minal (Option 1) is required when t	he desti	ination	has a	n IRS TCN
				ninal (Option 1) is required for all		-		•
		Either I	Destinatio	on option 1 or Destination option 2	is requi	red for	r all sc	hedules

Option 2

Point of Name Se								(One of the two options is used) Pos. No. 0500	
Element Elem Sub-Ele Field Field Name						Len	gth	Field	
ID	Ref. #	Ref. #	Status		Type	Min	Max	Description	
N101	98		M	Entity Identification Code	ID	2	2	"ST" = Ship To	
N102	93		X	Name	AN	2	2	Destination State Abbreviation	
N1~ST~N	N1~ST~NC\								
Syntax Notes: N102 is required.									
FTA Note	s:	None							

Point of	Point of Destination										
Name Se	Name Segment 7 Pos. No. 0500										
Element	Elem	Sub-Ele	Field	Field Name	Field	Length		Field			
ID	Ref. #	Ref. #	Status		Type	Min	Max	Description			
N401	19	19	M	City Name	AN	2	30	Name of City			
N402	156	156	О	State or Province Code	ID	2	2	State or Providence Abbreviation			
N403	116	116	Ф	Postal Code	ID	3	11	ZIP or ZIP plus 4 Code			
N4~Gree	nsbor	o~NC\									
Syntax No	Syntax Notes: None										
FTA Note	s:	None									
NC Notes: Include this segment when using destination option 2.											

Option 3

Point of	Destin	ation						(One of the three options is used)			
Name So	Name Segment 7 Pos. No. 0500										
Element	Elem	Sub-Ele	Field	Field Name	Field	Ler	gth	Field			
ID	Ref.#	Ref. #	Status		Type	Min	Max	Description			
N101	98		M	Entity Identification Code	ID	2	2	"WD" = Destination Facility			
N102 is no	N102 is not used.										
N103	66		X	Identification Code Qualifier	ID	2	2	"FA" = Facility Identification			
N104	67		X	Identification Code	AN	2	20	Facility/License Number			
N1~WD~~	N1-WDFA-123456\										
Syntax No	Syntax Notes: N103 is required.										
	— If either N103 or N104 is present, then the other is required.										
FTA Note	FTA Notes: None										

 $This\ FGS\ loop\ begins\ the\ individual\ shipments\ within\ the\ TFS\ loop.\ It\ is\ repeated\ when\ one\ of\ the\ following\ values\ changes:$

Bill of Lading (Document) Number Bill of Lading Date (Date Shipped) Gallons

	Bill of Lading Forms Group Segment Pos. No. 1000										
Element Elem Sub-Ele Field Field Name Field Length								Field			
ID	Ref. #	Ref. #	Status		Type	Min	Max	Description			
FGS01	350		M	Assigned Identification	AN	1	1	"D" = Schedule Detail			
FGS02	128		X	Reference Identification Qualifier	ID	2	2	"BM" = Bill of Lading Number			
FGS03	127		X	Reference Identification	AN	1	15	Bill of Lading Number			
FGS~D~B	FGS~D~BM~00123456\										
Syntax No	Syntax Notes: If either FGS02 or FGS03 is present, then the other is required.										
FTA Note	s:	None									

Sequenc	Sequence ID Number										
Reference	Reference Number Segment Pos. No. 0200										
Element	Element Elem Sub-Ele Field Field Name Field Length							Field			
ID	Ref#	Ref#	Status		Type	Min	Max	Description			
REF01	128		M	Reference Identification Qualifier	ID	2	2	"55" = Sequence ID Number			
REF02	127		X	Reference Identification	AN	1	9	Sequence Number			
REF03	352		X	Description	AN	1	5	Error Response Code			
REF~55~	00012	34\									
Syntax No	Syntax Notes: REF02 is required.										
FTA Note	FTA Notes: REF02 is always required; REF03 is used when responding to an error										
NC Notes:	NC Notes: REF03 is not used. See notes on sequence number on page 5-30										

	Bill of Lading Date									
Date/Tin	Date/Time Reference Segment Pos. No. 1200									
Element Elem Sub-Ele Field Field Name						Length		Field		
ID	Ref. #	Ref. #	Status		Type	Min	Max	Description		
DTM01	374		M	Date/Time Qualifier	ID	3	3	"095" = Bill of Lading Date		
DTM02	373		X	Date	DT	8	8	Bill of Lading Date (CCYYMMDD)		
DTM~095	DTM~095~20010505\									
Syntax Notes: DTM02 is required.										
FTA Note	s:	None								

Bill of La	Bill of Lading Net										
Tax Info	Tax Information and Amount Segment Pos. No. 1800										
Element	Elem Sub-Ele Field Field Name Field Length		Field								
ID	Ref. #	Ref. #	Status		Type	Min	Max	Description			
TIA01	817		M	Tax Information ID Number	AN	4	4	5005" = Net			
TIA02 and	TIA03	are not use	ed.								
TIA04	380		X	Quantity	R	1	15	Quantity			
TIA05	355		M	Unit of Measurement Code	ID	2	2	"GA" = Gallons			
TIA~500	5~~~80	000~GA\									
Syntax No	Syntax Notes: TIA04 is required.										
	If TIA05 is present, then TIA04 is required.										
FTA Note	s:	None									
NC Notes:	NC Notes:		ed				, and the second				

Bill of La	Bill of Lading Gross										
Tax Info	Tax Information and Amount Segment Pos. No. 1800										
Element	Elem	Sub-Ele	Field	Field Name	Field	Len	gth	Field			
ID	Ref. #	Ref. #	Status		Type	Min	Max	Description			
TIA01	817		M	Tax Information ID Number	AN	4	4	"5006" = Gross			
TIA02 and	TIA02 and TIA03 are not used.										
TIA04	380		X	Quantity	R	1	15	Quantity			
TIA05	355		M	Unit of Measurement Code	ID	2	2	"GA" = Gallons			
TIA~500	6~~~80	000~GA\									
Syntax No	Syntax Notes: TIA04 is required.										
	If TIA05 is present, then TIA04 is required.										
FTA Note	s:	None									
NC Notes:	NC Notes:		ed								

Bill of La	Bill of Lading Billed										
Tax Info	Tax Information and Amount Segment Pos. No. 1800										
Element	Elem	Sub-Ele Field Field Name Field Length		Field							
ID	Ref. #	Ref. #	Status		Type	Min	Max	Description			
TIA01	817		M	Tax Information ID Number	AN	4	4	"5007" = Billed			
TIA02 and	TIA02 and TIA03 are not used.										
TIA04	380		X	Quantity	R	1	15	Quantity			
TIA05	355		M	Unit of Measurement Code	ID	2	2	"GA" = Gallons			
TIA~500	7~~~80	000~GA\									
Syntax No	Syntax Notes: TIA04 is required.										
	If TIA05 is present, then TIA04 is required.										
FTA Note	s:	None									
NC Notes:	:	Require	ed for all	Supplier schedules							

End of FGS loop for Individual shipments. End of TFS loop for Schedule.

Transaction Set Trailer Description

	End of Transaction Set (Required) Trailer Segment Pos. No. 0100											
Element Elem Sub-Ele Field Field Name Field Length							gth	Field				
ID	Ref#	Ref#	Status		Type	Min	Max	Description				
SE01	96		M	Number of Included Segments	N0	1	10	Number of segments (inserted by translator)				
SE02	329		M	Transaction Set Control Number	AN	4	9	Determined by Filer (same value in ST02, unique control number)				
SE~156~	SE~156~10001\											
Syntax Notes: None												
FTA Notes: None												

End of Transaction Set

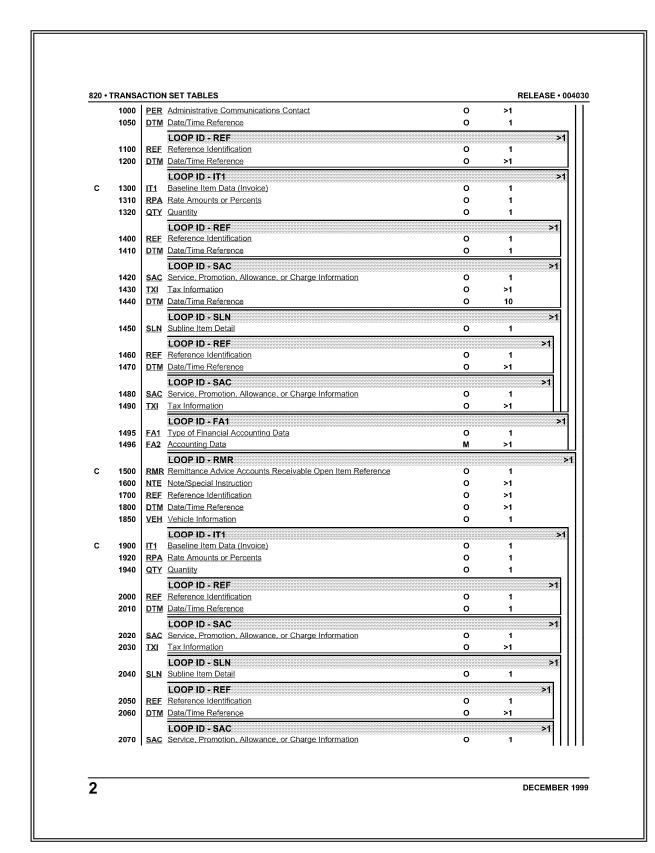
Chapter 6 - 820 ACH Debit Payment

ANSI ASC X12 – 820 EDI Standard

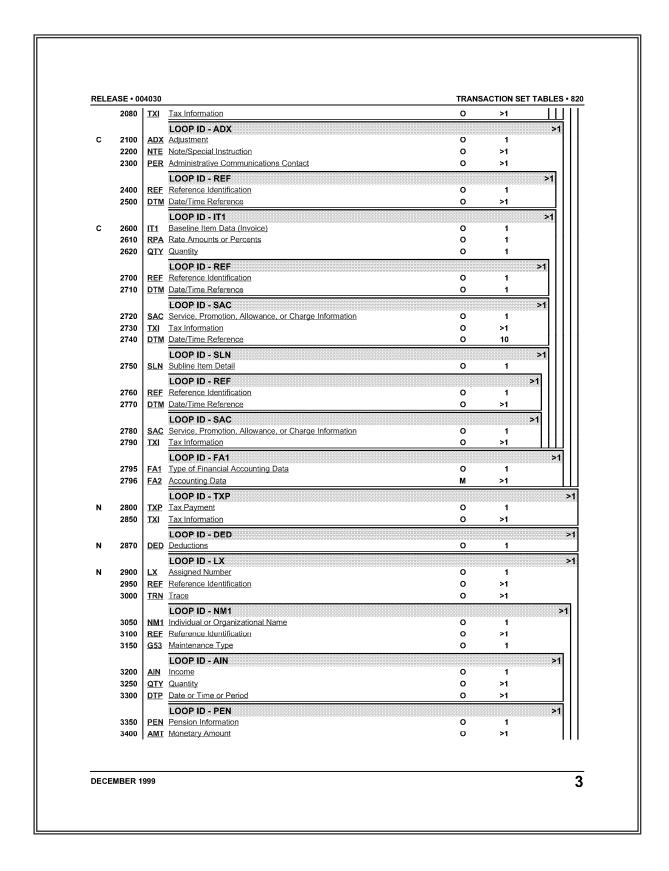
RELEA	SE • 00	04030		TRA	NSACTION	SET TABLES • 82
8	20	Pay	ment Order/Remittance Advice			
		FUNCTI	ONAL GROUP=RA			
			Oraft Standard for Trial Use contains the format and esta			
			ent Order/Remittance Advice Transaction Set (820) for Interchange (EDI) environment. The transaction set can			
			ance advice, or make a payment and send a remittance		, , , , ,	,
		This f	ransaction set can be an order to a financial institution to	n make a navm	ent to a n	avee It can
		also l accoi	ne a remittance advice identifying the detail needed to pe ants receivable system. The remittance advice can go di cial institution, or through a third party agent.	erform cash app	olication to	the payee's
		.—				
		Tab				
NOTE F		SEG.IC		REQ.DES.	MAX USE	LOOP REPEAT
	0100 0200		Transaction Set Header Beginning Segment for Payment Order/Remittance Advice	M M	1	
	0300		Note/Special Instruction	0	>1	
С	0350		Trace	0	1	
С	0400 0500		Currency Reference Identification	0	1 >1	
	0600		Date/Time Reference	o	>1	
			LOOP ID • N1			>1
С	0700	N1	Name	0	1	
	0800	N2	Additional Name Information Address Information	0	>1	
	1000	N3 N4	Geographic Location	0	>1 1	
	1100		Reference Identification	0	>1	
	1200		Administrative Communications Contact	0	>1	
	1300 1400		Remittance Delivery Method Date/Time Reference	0	1	
			<u> </u>			
		Tab				
NOTE F	OS.NO.	SEG.II		REQ.DES.	MAX USE	LOOP REPEAT
NC	0100	ENT	LOOP ID - ENT		1	
NO	0100	EK)	LOOP ID - FA1			>1
	0150	EA1	Type of Financial Accounting Data	0	1	
	0160	FA2	Accounting Data	М	>1	
_		l	LOOP.ID - NM1			A A1
С	0200 0300	NM1 N2	Individual or Organizational Name Additional Name Information	0	1 >1	
	0400	<u>N3</u>	Address Information	o	>1	
	0500	<u>N4</u>	Geographic Location	0	1	
	0600 0700		Reference Identification Administrative Communications Contact	0	>1 >1	
	0100	FER	Administrative Communications Contact			
С	0800	ADX	LOOP ID - ADX Adjustment	0	1	>1
	0900		Note/Special Instruction	0	>1	
		999				

³ Data Interchange Standards Association, Inc. (DISA)

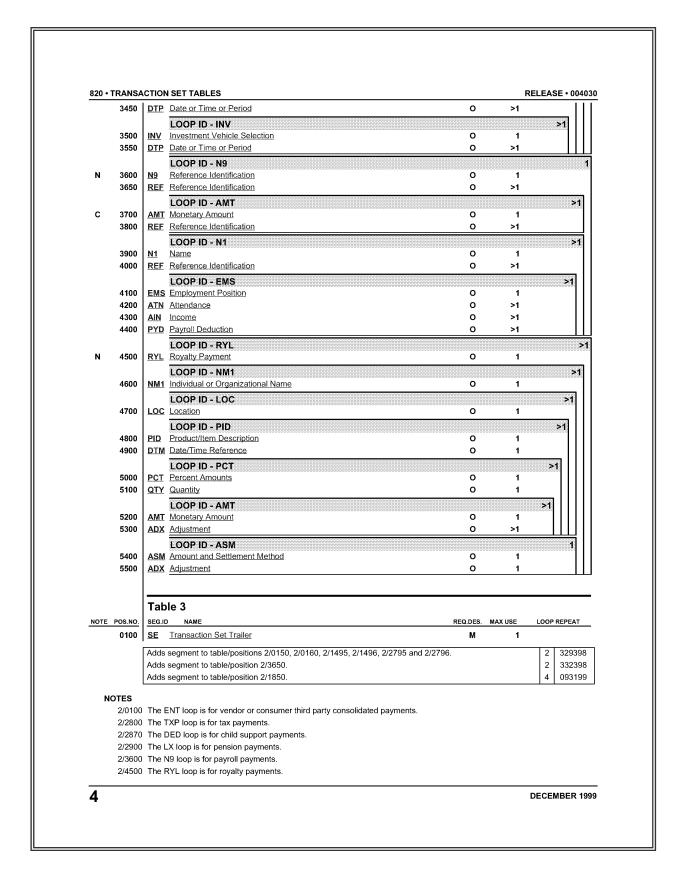
3



_ (The 820 mapping is not used at this time. Please contact the Division if you plan to pay by the 820 transaction.)820 ACH D	ebit
Paym	ıent
4	
⁴ Data Interchange Standards Association, Inc. (DISA)	



(The 820 mapping is not used at this time. Please contact the Division if you plan to pay by the 820 transaction.)820 ACH	Debit
Pay	yment
5	
5 Data Interchange Standards Association, Inc. (DISA)	



(The 820 mapping is not used at this time. Please contact the Division if you plan to pay by the 820 transaction.)820 ACD	1 Debit
P	ayment
6	
6 Data Interchange Standards Association, Inc. (DISA)	

RELEASE • 004030

TRANSACTION SET TABLES • 820

COMMENTS

- 1/0350 The TRN segment is used to uniquely identify a payment order/remittance advice.
- 1/0400 The CUR segment does not initiate a foreign exchange transaction.
- 1/0700 The N1 loop allows for name/address information for the payer and payee which would be utilized to address remittance(s) for delivery.
- 2/0100 ENT09 may contain the payee's accounts receivable customer number.
- 2/0200 Allowing the NM1 segment to repeat in this area allows the paying entity within a payer and the paid entity within a payee to be identified (not the payer and payee).
- 2/0800 This ADX loop contains adjustment items which are not netted to an RMR segment in this transaction set.
- 2/1300 Loop IT1 within the ADX loop is the adjustment line item detail loop.
- 2/1500 Loop RMR is for open items being referenced or for payment on account.
- 2/1900 Loop IT1 within the RMR loop is the remittance line item detail loop.
- 2/2100 This ADX loop can only contain adjustment information for the immediately preceding RMR segment and affects the amount (RMR04) calculation. If this adjustment amount is not netted to the immediately preceding RMR, use the outer ADX loop (position 080).
- 2/2600 Loop IT1 within the ADX loop is the adjustment line item detail loop.
- 2/3700 The AMT segment can be used to provide information about allocation or distribution of net pay that is split across multiple payment orders.

Changes comment at table/position 2/3700. 2 | 331398

DECEMBER 1999

(The 820 mapping is not used at this time. Please contact the Division if you plan to pay by the 820 transaction.)820	ACH Debit
	Payment
7	
7	
7.D. J. J. G. J. J. A. S. J. (DIGA)	
7 Data Interchange Standards Association, Inc. (DISA)	

820 Structure

Table 1

Pos No	Uniform 820 Map	Header
0100	ST	Transaction Set Header
0200	BTI	Identify Tax Agency Information
0200	BPR	Payment Order Remittance Advice
0350	TRN	Sender Defined Trace Number
0600	DTM	Tax Filing Period
0700	N1	Taxpayer Name Detail
0900	N3	Address Detail
1000	N4	City, State, Zip Code Detail
1200	PER	General Contact Person

Table 2

Pos No	Uniform 820 Map	Header
2800	TXP	Tax Payment Segment

Table 3

Pos No	Uniform 820 Map	Header
0100	SE	Transaction Set Trailer

820 Map Flow

- 0100 ST	Transac BPR	tion Set Header (TS 820) Payment Order Remittance Advice	Max 1-
0350	TRN	Sender Defined Trace Numbe	
0600	DTM	Tax Filing Period	
-0700	N1 Loop	Taxpayer Name —	Max 1 ₇
070	0 N1	Taxpayer Name	
090	0 N3	Address detail	
100	0 N4	City State Zip Code Detail	
120	0 PER	General Contct Persn	
- 0100	TFS Loop	Beginning of Schedules	Max >1
280	0 TXP	Tax Payment Detail	
-0100 SE	Transac	ction Set Trailer	

820 Map/Envelope Structure

One or more 820 transaction sets can be included within an ISA/GS envelope. An ISA/GS envelope may contain all 820 transactions or all 813 transactions; different transaction sets may not be mixed in an envelope.

Key:

Not Used Not used: no data to transmit

Syntax Notes Note: Notes defined by X12 Standards

FTA Notes Note: Notes defined by FTA Uniformity

Transaction Set Header Description

Beginnin	g of T	ransactio	on Set					(Required)
Header S	Segme	nt						Pos. No. 0100
Element	Elem	Sub-Ele	Field	Field Name	Field	Len	gth	Field
ID	Ref#	Ref#	Status		Type	Min	Max	Description
ST01	143		M	Transaction Set Code	ID	3	3	Transaction Set Type "820"
ST02	329		M	Transaction Set Control Number	AN	4	9	Transmitter defined unique control number (same value as SE02)
ST03	1705			Implementation Convention Reference	AN	1		Version of taxing authority's implementation guide.
ST~820~0	0500~1.	.0\						
Syntax No	tes:	None						
FTA Note	:							ation guide the trading partner is using.
		This ele	ment wi	ll help the receiver of the data deter	rmine if	the se	nder i	s using an old guide or the most current
		guide fo	or the da	ta transmission.				

Paymen	t Orde	r Remitt	ance A	dvice				(Required)
Beginnin	ıg Segi	ment						Pos. No. 0200
Element	Elem		Field	Field Name	Field	Len	gth	Field
ID	Ref#	Ref#	Status		Type	Min	Max	Description
BPR01	305		M	Transaction Handling Code	ID	1	2	"S" = Single Debit Authorization
BPR02	782		M	Monetary Amount	R	1	18	Amount of tax payment
BPR03	478		M	Credit/Debit Flag Code	ID	1	1	"D" = Debit
BPR04	591		M	Payment Method Code	ID	3		"ACH" = Automated Clearing House
BPR05	812		M	Payment Format Code	ID	3	3	"CCD" = Cash Concentration/Disbursement
BPR06 th	rough E	BPR11 are	not inse	rted by the taxpayer. They are on f	ile with	the pa	rty th	at creates the ACH Debit transaction. The
	transmi	ts empty f		these elements.				
BPR06	506		X/Z	(ODFI) ID Number Qualifier	ID	2	2	"01" = ABA Transit Routing Number and Check Digits.
BPR07	507		X	(ODFI) Identification Number	AN	3	12	State's Bank Routing and Transit Number
BPR08	569		O/Z	(ODFI) Account Number Qualifier	ID	1	3	"DA" = Demand Deposit "SG" = Savings
BPR09	508		X/Z	(ODFI) Account Number	AN	1	35	State's Bank Account Number to be Credited
BPR10	509		О	Originating Company Identifier	AN	10	10	State ID Example: Taxing Authority's DUNS Number
BPR11	510		О	Originating Company Supplemental Code	О	9	9	Code Identifying Fiscal Agent
BPR12	506		X/Z	(RDFI) ID Number Qualifier	ID	2	2	"01" = ABA Transit Routing Number and Check Digits
BPR13	507		X	(RDFI) Identification Number	AN	3	12	Taxpayer's Bank Routing and Transit Number
BPR14	569		O/Z	(RDFI) Account Number Qualifier	ID	1	3	"DA" = Demand Deposit "SG" = Savings
BPR15	508		X/Z	(RDFI) Account Number	AN	1	35	Taxpayer's Bank Accounted to be Debited
BPR16	373		O/Z	Date	DT	8	8	The intended payment effective date (CCYYMMDD)
BPR17	1048		O/Z	Business Function Code	ID	1	3	"TAX" = Tax Payment
BPR~S~5	00~D~A	CH~CCD		01~123456789~DA~987654321~~T	AX\			· · · · · · · · · · · · · · · · · · ·
Syntax No	otes:			or BPR13 is present, then the other sent, then BPR15 is required.	r is requ	uired.		
FTA Note	s:				ı) is the	bank	that c	reates the ACH transaction. For debit
				s is the state's Bank.				
		RDFI (Receivin	g Depository Financial Institution)	is the b	ank th	at acc	epts the ACH transaction. For debit
		transac	tions, thi	s is the Taxpayer's Bank.				

NC Notes: Please refer to payment procedures regarding the payment effective da	ctive date.
---	-------------

Sender d Trace Se			lumber					(Required) Pos. No. 0350		
Element Elem Sub-Ele Field Field Name					Field	Len	gth	Field		
ID	Ref#	Ref#	Status		Type	Min	Max	Description		
TRN01	481		M	Trace Type Code	ID	1	1	"1" = Current Transaction Trace Number		
TRN02	127		M/Z	Reference Identification	AN	1	50	Sender defined Trace Number associated with EFT		
TRN~1~al	TRN~1~abc123\									
Syntax No	Syntax Notes:									
FTA Note	FTA Notes:									

Tax Filir	ıg Per	iod						(Required)			
Date/Tin	Date/Time Reference Segment Pos. No. 0600										
Element	Elem	Sub-Ele Field Field Name Field Length		igth	Field						
ID	Ref#	Ref#	Status		Type	Min	Max	Description			
DTM01	374		M	Date/Time Qualifier	ID	3	3	"194" = Tax Period End Date			
DTM02	373		X	Date	DT	8	8	"CCYYMMDD" = Tax Filing Period End			
DTM03 ar	DTM03 and DTM04 are not used.										
DTM05	1250		X	Date Time Period Format Qualifier	ID	3	3	"RD8" - Range of Dates			
DTM06	1251		X	Date Time Period	AN	17	17	"CCYYMMDD-CCYYMMDD" - Tax Filing			
								Period Beginning and Ending Dates.			
DTM~194	~20050	525\									
Syntax No	Syntax Notes: At least one of DTM02 or DTM05 is required.										
	If either DTM05 or DTM06 is present, then the other is required.										
FTA Note	FTA Notes: If qualifier "194" is used in DTM01, then DTM05 and DTM06 are not used.										
	If qualifier "683" is used in DTM01, then DTM02 is not used.										
NC Notes:	NC Notes:										

Taxpaye	Taxpayer Name Detail										
Name Se	egment	t						Pos. No. 0700			
Element	Element Elem Sub-Ele		Field	Field Name	Field	Length		Field			
ID	Ref#	Ref#	Status		Type	Min	Max	Description			
N101	98		M	Entity Identification Code	ID	2	2	"TP" = Primary Taxpayer			
N102	93		X	Name	AN	1	35	Taxpayer Name			
N103	66		X	Identification Code Qualifier	ID	2	2	"24" = FEIN			
								"34" = SSN			
								"50" = BN – Canadian Business Number			
N104	67		X	Identification Code	AN	2	18	Taxpayer's FEIN or SSN or BN			
N1~TP~A	N1~TP~ABC Distributing~24~123456789\										
Syntax Notes: At least one of N102 or N103 is required.											
	If either N103 or N104 is present, then the other is required.										
FTA Note	s:	N102, N	1103 and	N104 are required.							
NC Notes:		Taxpay	er Name	Detail is required							

Address Address			egment					Pos. No. 0900		
Element Elem Sub-Ele Field Field Name						Len	gth	Field		
ID	Ref#	Ref#	Status		Type	Min	Max	Description		
N301	166		M	Address Information	AN	1	35	First Line Street Address		
N302	166		О	Address Information	AN	1	35	Second Line Street Address		
N3~123 C	N3~123 C Street~PO Box 222\									
Syntax No	otes:	None								
FTA Note	FTA Notes:									
NC Notes:	:	Address	s Detail i	s required						

	City, State, Zip Code Detail										
Location	Location Geographic Segment Pos. No. 1000										
Element	Element Elem Sub-Ele Field Field Name					Len	gth	Field			
ID	Ref#	Ref#	Status		Type	Min	Max	Description			
N401	19		О	City Name	AN	2	30	Name of City			
N402	156		О	State code or Province	ID	2	2	State or Province Abbreviation			
N403	116		O	Postal (Zip) Code	ID	3	11	ZIP Code, ZIP Plus 4 Code or Foreign Postal code			
N404	26		О	Country	ID	2	3	Country Abbreviation (United States = USA)			
N4~Billing	N4~Billings~MT~59401-2222~US\										
Syntax No	tes:	None									
FTA Note	FTA Notes:										
NC Notes:		City, St	ate and 2	Zip Code are required							

General	Conta	ct Persor	1					
			_	ns Contact Segment				Pos. No. 1200
Element	Elem	Sub-Ele	Field	Field Name	Field	Len	igth	Field
ID	Ref#	Ref#	Status		Type	Min	Max	Description
PER01	366		M	Contact Function Code	ID	2	2	Contact Type Code: "CN" = General Contact
PER02	93		О	Name	AN	1	35	Contact Name
PER03	365		X	Communications Number Qualifier	ID	2	2	"TE" = Telephone Number
PER04	364		X	Communications Number	AN	10	14	Voice Telephone Number
PER05	365		X	Communications Number Qualifier	ID	2	2	"FX" = FAX Number
PER06	364		X	Communications Number	AN	10	10	FAX Telephone Number
PER07	365		X	Communications Number Qualifier	ID	2	2	"EM" = Electronic Mail
PER08	364		X	Communications Number	AN	1	80	E-mail Address
PER~CN	-Allen S	mith~TE~	-4069959	988~FX~4069950329~EM~asmith	@abc.co	m∖		
Syntax No	otes:	If either	PER03	or PER04 is present, then the other	er is requ	uired.		
		If either	r PER05	or PER06 is present, then the other	er is requ	uired.		
		If either	r PER07	or PER08 is present, then the other	er is requ	uired.		
FTA Note	es:	None						
NC Notes	:	General	Contac	t information is required				

Tax Payment Detail Loop

This segment is used to define the details of the payment. It is repeated each time the tax payment type code (TXP02) changes.

Tax Pay	ment S	Segment						Pos. No. 2800	
Element	Elem	Sub-Ele	Field	Field Name	Field	Ler	gth	Field	
ID	Ref#	Ref#	Status		Type	Min	Max	Description	
TXP01	325		M	Tax Identification Number	AN	1	20	Taxpayer Identification Number assigned by the taxing authority. (State Account Number)	
TXP02	1049		M	Tax Payment Type Code	ID	1	5	"05000" = Motor Fuels Taxes	
TXP03	373		M	Date	DT	8	8	Payment date (CCYYMMDD)	
TXP04	817		M	Tax Information Identification Number	AN	1	30	The taxing authority may define identifying tax information. "T" = Tax	
TXP05	1051		M	Tax Amount	N2	1	10	Tax Amount	
TXP06 thr	ough T	XP09 are n	ot used						
TXP10									
TXP~12345~05000~20051120~T~200000~~~ab123\									
Syntax No	otes:	None							
FTA Note	s:	None							
NC Notes:		Please r	efer to p	ayment procedures regarding the	paymen	t date.			

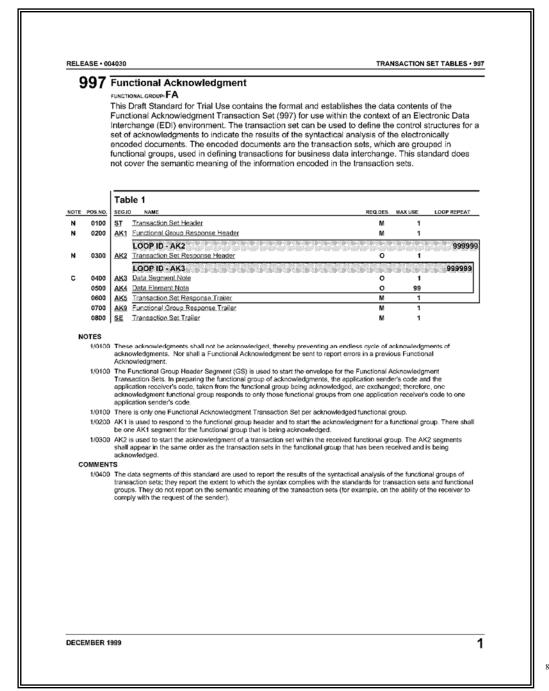
Transaction Set Trailer Description

	End of Transaction Set Trailer Segment Element Elem Sub-Ele Field Field Mame Field Length Field Fi											
Element	Sub-Ele	Field	Field Name	Field	Len	igth	Field					
ID	Ref#	Ref#	Status		Type	Min	Max	Description				
SE01	96	96	M	Number of Included Segments	N0	1	10	Number of segments (inserted by translator)				
SE02	329	329	M	Transaction Set Control Number	AN	4	9	Determined by Filer (same value in ST02, unique control number)				
SE~9~820	SE~9~82000500\											
Syntax No	tes:	None				,	, and the second					
FTA Note	FTA Notes:											

End of Transaction Set

Chapter 7 - 997 Functional Acknowledgment

ANSI ASC X12 – 997 EDI Standard



997 EDI Map

⁸ Data Interchange Standards Association, Inc. (DISA)

North Carolina is not using the 997 Functional Acknowledgement at this time. The 997 Functional Acknowledgment notifies the Information Provider that their EDI file was received. Translators create the 997 ACK when the translator processes an EDI file. This ACK is designed to pass back through the Information Provider/Transmitter's translator to notify the Information Provider/Transmitter that the EDI file was accepted, accepted with errors or rejected. If the EDI file is rejected, the Information Provider/Transmitter must fix the file and send a new EDI file.

Transaction Set Header Description

Beginning of Transaction Set (R										
Element	Elem	Sub-Ele	Field	Field Name	Field	Len	gth	Field		
ID	Ref#	Ref#	Status		Type	Min	Max	Description		
ST01	143		M	Transaction Set Code	ID	3	3	Transaction Set Type "997"		
ST02	329		M	Transaction Set Control Number	AN	4	9	Translator defined (same value in SE02, unique		
								control number)		

Function	ıal Gro	oup Resp	onse H	eader				(Required) Pos. No. 0200
Element	Elem	Sub-Ele	Field	Field Name	Len	gth	Field	
ID	Ref#	Ref#	Status		Type	Min	Max	Description
AK101	479		M/Z	Transaction Set Identifier Code	ID	2		Functional ID found in the GS segment (GS01) of the functional group being acknowledged. TF = 813
AK102	28		M/Z	Group Control Number	N0	1	9	Functional group control number found in the GS segment (GS02) of the functional group being acknowledged.

Transac	tion Se	t Respor	ise Hea	der				(Optional) Pos. No. 0300
Element	Elem	Sub-Ele	Field	Field Name	Field	Len	gth	Field
ID	Ref#	Ref#	Status		Type	Min	Max	Description
AK201	143		M/Z	Functional Identifier Code	ID	3		Transaction set ID found in the ST segment (ST01) of the transaction set being acknowledged. 813
AK202	329		M/Z	Transaction Set Control Number	AN	4	9	Transaction set control number found in the ST segment (ST01) of the transaction set being acknowledged.

Data Seg	ment	Note				(Optional) Pos. No. 0400		
Element	Elem	Sub-Ele	Field	Field Name	Field	Len	gth	Field
ID	Ref#	Ref#	Status		Type	Min	Max	Description
AK301	721		M	Segment ID Code	ID	2	3	Code defining the segment ID of the segment in error. See X12 guide for codes.
AK302	719		M	Segment Position in Transaction Set	N0	1	6	The position of the segment counted from the transaction set header (ST). The transaction set header is 1.
AK303	447		О	Loop Identifier Code	AN	1	6	Loop ID number given on the transaction set diagram.
AK304	720		O	Segment Syntax Error Code	ID	1	3	1 = Unrecognized segment ID 2 = Unexpected segment 3 = Mandatory segment missing 4 = Loop occurs over maximum times 5 = Segment exceeds maximum use 6 = Segment not in defined transaction set 7 = Segment not in proper sequence 8 = Segment has data element errors

Data Element Note (Optional) Pos. No. 0500								
Element	Elem Sub-Ele Field		Field	Field Name	Field	Length		Field
ID	Ref#	Ref#	Status		Type	Min	Max	Description
AK401	C030		M	Position in Segment				Code indicating relative position of element in error. See X12 guide for further information.
AK401	C030	722	M	Element Position in Segment	N0	1	2	
AK401	C030	1528	О	Component Data Element Position in Composite	N0	1	2	
AK401	C030	1686	O	Repeating Data Element Position	N0	1	4	
AK402	725		О	Data Element Reference Number	N0	1	4	Reference number used to locate the element in the Data Element Dictionary.
AK403	723		М	Data Element Syntax Error Code	ID	1	3	2 = Conditional required data element missing. 3 = Too many data elements 4 = Data element too short 5 = Data element too long 6 = Invalid character in data element 7 = Invalid code value 8 = Invalid date 9 = Invalid time 10 = Exclusion condition violated 12 = Too many repetitions 13 = Too many components
AK404	724		O/Z	Copy of Bad Data Element	AN	1	99	A copy of the bad data element.
This segm	ent defi	ines Eleme	ent synta	x errors and the location of the seg	ment. R	efer to	the X	12 standards guide for further definition.

Transaction Set Response Trailer (Required) Pos. No. 0600							
Element Elem	Sub-Ele	Field	Field Name	Field	d Length		Field
ID Ref#	Ref#	Status		Type		Max	Description
AK501 717		M	Transaction Set Acknowledgement Code	ID	1	1	A = Accepted E = Accepted but errors were noted M = Rejected, message authentication code failed R = Rejected W = Rejected, assurance failed validity tests X = Rejected, content after decryption could not be analyzed
AK502 718		O	Transaction Set Syntax Error Code	ID	1		1 = Transaction set not supported
AK503 718		О	Transaction Set Syntax Error Code	ID	1	3	
AK504 718		О	Transaction Set Syntax Error Code	ID	1	3	3 = Transaction set control number in header and
AK505 718		О	Transaction Set Syntax Error Code	ID	1	3	trailer do not match. 4 = Number of included segments does not match
This segment ackn	nowledges	o	Transaction Set Syntax Error Code nce or rejection and reports errors.	ID Refer	1 to the	X12 st	actual count 5 = One or more segments in error 6 = Missing or invalid transaction set identifier 7 = Missing or invalid transaction set control number 8 = Authentication key name unknown 9 = Encryption key name unknown 10 = Requested service (authentication or encryption) not available. 11 = Unknown security recipient 12 = Incorrect message length (encryption only) 13 = Message authentication code failed 15 = Unknown security originator 16 = Syntax error in decryption text 17 = Security not supported 23 = Transaction set control number not unique within the functional group. 24 = S3E security end segment missing for S3S security. 25 = S3S security start segment missing for S3E security. 26 = S4E security end segment missing for S4S security 27 = S4S security start segment missing for S4E security end segment.

Function	nal Gro	oup Resp	onse T	railer				(Required) Pos. No. 0700
Element	Elem	Sub-Ele	Field	Field Name	Field	Ler	igth	Field
ID	Ref#	Ref#	Status		Type			Description
AK901	715		M	Functional Group Acknowledgement Code	ID	1	1	A = Accepted E = Accepted but errors were noted M = Rejected, message authentication code failed P = Partially Accepted, at least one transaction set was rejected R = Rejected W = Rejected, assurance failed validity tests X = Rejected, content after decryption could not be analyzed
AK902	97		M	Number of Transaction Sets Included	N0	1	6	Number of Transaction Sets Included
AK903	123		M	Number of Received Transaction Sets	N0	1	6	Number of Received Transaction Sets
AK904	2		M	Number of Accepted Transaction Sets	N0	1	6	Number of Accepted Transaction Sets
AK905	716		О	Functional Group Syntax Error Code	ID	1		1 = Functional group not supported 2 = Functional group version not supported
AK906	716		О	Functional Group Syntax Error Code	ID	1		3 = Functional Group Trailer Missing 4 = Group control number in the functional group
AK907	716		О	Functional Group Syntax Error Code	ID	1	3	header and trailer do not agree. 5 = Number of included transaction sets does not
AK908	716		О	Functional Group Syntax Error Code	ID	1	3	match actual count. 6 = Group control number violates syntax
AK909	716		O	Functional Group Syntax Error Code	ID	1	3	6 = Group control number violates syntax 10 = Authentication key name unknown 11 = Encryption key name unknown 12 = Requested service (authentication or encryption) not available. 13 = Unknown security recipient 14 = Unknown security originator. 15 = Syntax error in decrypted text 16 = Security not supported 17 = Incorrect message length (encryption only) 18 = Message authentication code failed 23 = Transaction set control number not unique within the functional group. 24 = S3E security end segment missing for S3S security. 25 = S3S security start segment missing for S3E security. 26 = S4E security end segment missing for S4S security 27 = S4S security start segment missing for S4E security end segment.

Transaction Set Trailer Description

End of Transaction Set (Required) Trailer Segment Pos. No. 0800									
Element	nt Elem Sub-Ele Field Field Name Field Length Field								
ID	Ref#	Ref#	Status		Type	Min	Max	Description	
SE01	96	96	M	Number of Included Segments	N0	1	10	Number of segments (inserted by translator)	
SE02	329	329	M	Transaction Set Control Number	AN	4	9	Determined by Filer (same value in ST02, unique control number)	
SE~6~100\									

End of Transaction Set

An example of a 997 ACK can be found below. This 997 contains ACKs for four 813s received in one ISA/GS envelope.

The file you receive will be a continuous stream of data; no carriage returns or line feeds.

GS~FA~040539587050~INTERNALROUTING~19990913~1510~1001~X~004030\

ST~997~0014\ AK1~TF~52001\

 $AK2\sim813\sim000000124$

AK5~A\

 $AK9\sim A\sim 1\sim 1\sim 1$

SE~6~0014\

ST~997~0015\

AK1~TF~52001\

AK2~813~000000125\

AK5~A\

 $AK9\sim A\sim 1\sim 1\sim 1$

 $SE\sim6\sim0015$

ST~997~0016\

AK1~TF~52001\

AK2~813~000000126\

AK5~A\

AK9~A~1~1~1\

 $SE\sim6\sim0016$

ST~997~0017\

AK1~TF~52001\

AK2~813~000000127\

 $AK3{\sim}N01{\sim}124{\sim}{\sim}1 \setminus$

 $AK5\sim R$

AK9~R~1~1~1\

SE~7~0017\

GE~4~1001\

 $IEA \sim 1 \sim 000000001 \setminus$

Appendix A - EDI Trading Partner Profile



North Carolina Department of Revenue

Roy Cooper Governor Ronald Penny Secretary

Trading Partner Agreement For Electronic Data Exchange

This Agreement is entered into by and between the Nortl	h Carolina Department of Revenue ("Department") and
("Licensee").	

The Department and the Licensee wish to provide a means by which the Licensee will file its North Carolina Motor Fuel terminal operator, supplier and/or carrier return(s) by electronically transmitting data in substitution for conventional, paper-based documents and to assure that such return is legally valid and enforceable. In order to achieve this goal, the parties agree as follows:

- 1. **Terms and Amendments:** This Agreement shall be effective on the date it is signed by the Department and shall continue until terminated by either party. A copy of this properly signed Agreement shall be sent to the licensee. A party may terminate this Agreement by giving thirty (30) days written notice to the other party or by the cancellation of their Motor Fuels License. This Agreement may be amended at any time by executing a written addendum signed by both the Licensee and the Department.
- 2. **Standards:** The Licensee will electronically transmit return(s) to the Department according to the Department's standards and instructions that may be revised/updated by the Department from time to time. The Department will provide these standards and instructions to the Licensee in a reasonable time frame in advance of due dates to allow compliance with filing requirements.
- 3. **Transmission:** The Licensee shall access the Department's Internet website and upload the EDI file to the Department's secured web server.
- 4. **System Operations and Security Procedures:** The Licensee, at its own expense, shall provide and maintain the equipment, software, services and testing necessary for the Licensee to transmit the electronic return(s). The Department, at its own expense, shall provide and maintain the equipment, software, services and testing necessary for the Department to receive the electronic return(s). Each party shall use security procedures, which are reasonably sufficient to ensure that all transmissions of the return(s) are authorized and to protect its business records and data from improper access. In addition, the Licensee shall comply with all security procedures established and required by the Department.

- 5. **Signatures:** The Licensee's identification number and password, when included as part of the return filed pursuant to this Agreement, shall constitute the signature of the Licensee on the return as if such return were actually signed by the Licensee. Each Party shall adopt as its signature an electronic identification consisting of codes in each electronic transmission transmitted by such Party (the Signature). Each Party agrees that any signature of a Party affixed to or contained in any transmitted electronic transmission shall be sufficient to verify the Party originated such electronic transmission. Neither Party shall disclose to any unauthorized person the Signature of the other Party. [Note: An electronic signature is not effective as the original signature needed on the Trading Partner Agreement.]
- 6. **Receipt of Transmission:** An electronically submitted return shall be deemed to have been filed with the Department when the return, in the stipulated format, is accessible to the Department or the Department's third party service provider and meets the requirements of the Department. If the Licensee attempts to file and is unable to do so because the receipt computer is not available to receive a filing, the Department will not impose late filing penalties or interest provided the Licensee contacts the Department immediately when an access problem is identified and promptly remits the tax due.
- 7. **Acknowledgement of Transmission:** Upon receiving a successfully transmitted return from the Licensee, the Department or the Department's third party service provider will transmit an acknowledgement in return within one (1) business day from receipt of the Licensee's return. The acknowledgement will communicate only that the Department has received the Licensee's transmission and that it has either passed or failed the syntax verification. An acknowledgement does not imply any findings by the Department about the correctness of the return. A transmission that is received by the Department but is not in the stipulated format will not constitute a valid return.

The Licensee will receive a separate acknowledgement indicating that the transmission has passed or failed the Department's data validation process. It will be the Licensee's responsibility to retrieve the acknowledgement from the location specified by the Department.

- 8. **Garbled Transmissions:** If any transmission is received in an unintelligible or garbled form and the Department cannot identify the Licensee, no acknowledgement will be transmitted. The absence of an acknowledgement shall be treated as notice to the Licensee that the return was not received by the Department in the required format. The burden shall be on the Licensee to ensure that the Department receives a valid return in the required form and format within the time required.
- 9. **Record Retention:** The Licensee shall maintain records of the transactions covered by electronic filings for a period of not less than 3 years from the due date of the filing. Each Party agrees to maintain adequate back-up files to recreate electronic transmissions as required. Back-up files shall be subject to the terms of this Agreement to the same extent as the original data. Electronic transmissions shall be retained for such periods as required by relevant North Carolina statutes.
- 10. Admissibility of Returns/Reports as Evidence: A certified copy of any return may be introduced in paper form as evidence in any judicial or administrative proceeding by either party to the same extent and under the same conditions as any other business record. Neither party shall contest the admissibility of any return on the basis that it was not originated or maintained in paper form.
- 11. **Payments:** Any Licensee filing a return electronically under this Agreement shall make payment of taxes due by use of electronic payment regardless of the tax amount. The Licensee shall follow the procedures of the Department's Electronic Payment Application Program, which allows utilization of either automated clearinghouse (ACH) debit (a pay-by-phone program set up through the State's bank), ACH credit (a transaction arranged by the Taxpayer with its bank), or EDI 820 payments.

- 12. **Identifying Codes & Numbers:** To ensure proper identification of electronically transmitted returns, the parties will exchange the identifying qualifiers. Any changes in these qualifiers will be communicated to the other party before any transmission using the new qualifiers is sent.
- 13. **Certification:** An initial electronic transmission will not be authorized by either Party until subjected to reasonable testing to ensure compliance with the Department and its requirements. After the Department accepts the electronic transmission for production use, additional testing may be required when changes are made to the system environments, including but not limited to, installation of a new EDI translator or implementation of a new EDI version.
- 14. **Waiver:** The waiver of a breach of any provision of this Agreement shall not operate as or be construed to be a waiver of any subsequent breach of this Agreement. Any waiver shall operate as a waiver only with respect to the specific matter involved and in no way shall extend to any further matter.
- 15. **Entire Agreement:** This Agreement constitutes the final, entire, and complete agreement of the Parties with respect to the subject matter hereof; and supercedes any prior Agreement or understanding, whether written or oral, between or represented by the Parties relating to the subject matter.
- 16. **Amendment:** This Agreement shall not be changed, modified, or amended without the prior written consent of the Department.
- 17. **Governing Law:** This Agreement shall be governed by, and interpreted in accordance with the laws of the state of North Carolina.
- 18. **Assignment:** The Licensee shall not assign or transfer any right or interest in and to this Agreement without the prior written consent of the Department. Any purported assignment without the prior written consent of the Department shall be void and of no force or effect.

The Trading Partner Agreement Partner Profile and signature box is on the next page.

Please complete the Trading Partner Agreement Partner Profile below.

Company Name:		
FEIN or SSN:		
Business Contact Name:		
Phone Number:	Fax Number:	
Address:	City, State, Zip:	
E-Mail Address:		
EDI Coordinator Name:		
Phone Number:	Fax Number:	
Address:	City, State, Zip:	
E-Mail Address:		
EDI Technical Contact Name:		
Phone Number:	Fax Number:	
Address:	City, State, Zip:	
E-Mail Address:		
Vendor Contact Name:		
Phone Number:	Fax Number:	
Address:	City, State, Zip:	
E-Mail Address:		
Access to the Internet to upload and download files from	a secure site is required for participation in this program.	
Licensee:		_
Print Name of Licensee or Authorized Agent		
Signature of Licensee or Authorized Agent	Date	
Department:		
Print Name of Department's Authorized Agent		
Signature of Department's Authorized Agent	Date	

Return original, signed Trading Partner Agreement to: NC Department of Revenue, Excise Tax Division, EDI Coordinator, 3301 Terminal Drive, Suite 125 Raleigh, North Carolina 27604. Emails and/or faxes will not be accepted.

Appendix B - Filing Procedures

For filing procedures, please go to our website www.ncdor.gov. Click on Taxes & Forms, and then click the link 'Motor Fuels Tax'. Under 'Electronic Services', click the 'Motor Fuels eFile Filing Instructions'. Scroll to the bottom of the page, then click on 'EDI - Uploading an EDI File' to view the PDF presentation. You may also access the PDF presentation by clicking this link: EDI Filing Procedures. Questions regarding filing procedures may be referred to North Carolina Department of Revenue, Excise Tax Division

Appendix C - North Carolina Schedules

Report Type	Schedule Code	Description
Gas 1202 - Supplier	1	Supplier Schedule of tax-paid receipts
Gas 1202 - Supplier	5A	Gallons sold to retailers, bulk end-users, unlicensed distributors, and company- owned/company-operated stations
Gas 1202 - Supplier	5C	Gallons sold to licensed suppliers, distributors, and importers
Gas 1202 - Supplier	5F	Dyed diesel and dyed kerosene gallons sold for taxable purposes
Gas 1202 - Supplier	6F	Dyed diesel and dyed kerosene gallons sold for non-taxable purposes
Gas 1202 - Supplier	6X	Gallons exchanged between licensed suppliers
Gas 1202 - Supplier	7	Gallons sold for export
Gas 1202 - Supplier	8	Gallons sold to the U.S. Government
Gas 1202 - Supplier	9A	Gallons sold to the State of North Carolina
Gas 1202 - Supplier	9C	Gallons sold to a N.C. local board of education
Gas 1202 - Supplier	9E	Gallons sold to a N.C. county, municipal corporation or hospital authority
Gas 1202 - Supplier	9F	Gallons sold to a N.C. charter school
Gas 1202 - Supplier	9G	Gallons sold to a N.C. community college
Gas 1204 – Terminal Operator	15A	Terminal operator schedule of receipts
Gas 1204 – Terminal Operator	15B	Terminal operator schedule of disbursements
Gas 1301 – Transporter	14A	Gallons of motor fuels loaded at a North Carolina terminal or bulk plant and delivered to another state
Gas 1301 – Transporter	14B	Gallons of motor fuels loaded at an out-of-state terminal or bulk plant and delivered in North Carolina
Gas 1301 – Transporter	14C	Gallons of motor fuels loaded at a North Carolina terminal or bulk plant and delivered in North Carolina

Appendix D - North Carolina Product Codes

Product Code	Description
054	Liquefied Propane Gas (LPG)
065	Gasoline
072	Kerosene - Dyed
122	Blending Components
123	Fuel Alcohol
124	Gasohol
125	Aviation Gasoline
130	Jet Fuel
142	Kerosene - Undyed
160	Diesel - Undyed
170	Biodiesel – Undyed
171	Biodiesel – Dyed
224	Compressed Natural Gas (CNG)
225	Liquefied Natural Gas (LNG)
226	Diesel – High Sulfur Dyed
227	Diesel – Low Sulfur Dyed

Appendix E - Summary Codes / TIA Codes

Summary Code and TIA Code Usage

Summary and TIA codes are used for the following purposes (See complete list of codes below.):

813 Map

- 1. TIA code 5001 (Total Net Reported) is a check value for determining if all information is included in the EDI file.
- 2. TOR Terminal Operator Report or SDR Supplier/Distributor Report TIA code 5002 (Physical Inventory) is used to report Ending and/or Beginning Inventory.
- 3. SDR Supplier/Distributor Report TIA code 5003 (Total Due) is a check value used to acknowledge and validate tax liability or taxable gallons.
- 4. CCR Common Carrier Report TIA code 5004 (Total Net Transported) is a check value used to acknowledge and validate the report.
- 5. SUM Summary Code and TIA codes are used for identifying information not found in schedules or able to be derived from the schedules. The SUM loop provides a looping structure allowing multiple TIAs in a uniform format
- 6. Schedules TIA 5005 (Net), 5006 (Gross) and 5007 (Billed) are used to report bill of lading volume details or further define summary detail.
- 7. Summary codes are defined and utilized for both quantity and money. The TIA segment of the summary has elements for both quantity and monetary values.

820 Map

No TIA or summary codes used.

Summary Codes

S01	Invento	ory
	S01A	Net Gains / Losses
	S01B	Casualty Loss
	S01C	Product Transfer – Disbursement
	S01D	Product Transfer – Receipt
	S01E	Meter Test – Disbursement
	S01F	Meter Test - Receipt
S02	Taxes /	Fees
	S02A	Tax
	S02B	Transfer / Lust Fee
	S02C	Inspection Fee
	S02D	Other Environmental Fee
	S02E	Gaseous Permit Fee
S03	Credit	
	S03A	Tax Credit
		S03A01 Collection Allowance (IN – February 2002)
	S03B	Fee Credit
		S03B01 Transfer Fee Credit (MO – September 2001)
		S03B02 Inspection Fee Credit (MO – September 2001)
	S03C	Allowance
S04	Bad De	bt Write-off
	S04A	Tax Bad Debt Write-off
	S04B	Fee Bad Debt Write-off
S05	General	l Return
	S05A	Gallons/Liters Refined, Distilled or produced
	S05B	Petroleum product repackaged into containers of 55 gallons or less
	S05C	Ethanol Blended with Gasoline
	S05D	(S05C is being phased out as of September 2005, see S05M01) Product Delivered
	S05E	Other petroleum products first sold, offered for sale, or used in state (NB)
	S05F	Total gallons of Motor Vehicle fuel first sold, offered for sale or used in state (<i>NB</i>).
	S05G	Untaxed diesel used in a licensed vehicle
	S05H	Kerosene blended with diesel and used in a licensed vehicle.
		(S05H is being phased out as of September 2005, see S05M02)
	S05I	Other exempt removals $(CA - May\ 2001)$
	S05J	Approved for deduction (MS – January 2004)
	S05K	Taxable sales total dollar amount (ND – January 2004)
	S05L	Taxable sales gallons multiplied by the average sales price for a defined period
		(ND – January 2004)
	S05M	Product Blended
		S05M01 Product Blended with Gasoline
		S05M02 Product Blended with Undyed Diesel
		S05M03 Product Blended with Dyed Diesel

FTA Uniformity TIA Codes

The data 1	The data represented by these TIA codes is not derivable from schedules or represents a check value.		
5000	Not used		
5001	Total Net Reported	Header	
5002	Net Physical Inventory	TOR, SDR	
5003	Total Due	SDR	
5004	Total Net Transported	CCR	
5005	Net	SCH, SUM	
5006	Gross	SCH, SUM	
5007	Billed	SCH, SUM	
5008	Interest	SUM	
5009	Penalty	SUM	
5010	Confidential Information	Header	
5011-	Not used		
5199	Not uscu		

Appendix F - Transaction Type Mode Codes

North Carolina Transaction Type Mode Codes		
Code	Description	
В	Barge	
BA	Book Adjustment	
CE	Summary Information	
J	Truck	
PL	Pipeline	
R	Railroad	
S	Ship	
ST	Stationary Transfer	

The X12 standard requires 2 characters in the field using this code. When a single character is used, left justify and pad with a space.

Appendix G - USA States,
Canadian Provinces/
Territories and
Mexican States
Codes

United States of		Canadian (CA)	
America (US) State	Abbreviation	Province/Territory	Abbreviation
Alabama	AL	Alberta British Columbia	AB
Alaska Arizona	AK		BC
	AZ	Manitoba	MB
Arkansas	AR	New Brunswick	NB
California	CA	Newfoundland	NF
Colorado	СО	Northwest Territory	NT
Connecticut	CT	Nova Scotia	NS
Delaware	DE	Nunavut	NU
District of Columbia	DC	Ontario	ON
Florida	FL	Prince Edward Island	PE
Georgia	GA	Quebec	QC
Hawaii	HI	Saskatchewan	SK
Idaho	ID	Yukon Territory	YT
Illinois	IL		
Indiana	IN	Mexican (MX) State	Abbreviation
Iowa	IA	Aguascalientes	AG
Kansas	KS	Baja California	BJ
Kentucky	KY	Baja California Sur	BS
Louisiana	LA	Campeche	СР
Maine	ME	Chiapas	CH
Maryland	MD	Chihuahua	CI
Massachusetts	MA	Coahuila	CU
Michigan	MI	Colima	CL
Minnesota	MN	Distrito Federal	DF
Mississippi	MS		DG
Missouri	MO	Durango	GJ
Montana	MT	Guanajuato Guerrero	GR
Nebraska	NE NY	Hidalgo	HG
Nevada	NV	Jalisco	JA
New Hampshire	NH	Mexico	EM
New Jersey	NJ	Michoacan	MH
New Mexico	NM	Morelos	MR
New York	NY	Nayarit	NA
North Carolina	NC	Nuevo Leon	NL
North Dakota	ND	Oaxaca	OA
Ohio	OH	Puebla	PU
Oklahoma	OK	Queretaro	QA
Oregon	OR	Quintana Roo	QR
Pennsylvania	PA	San Luis Potosi	SL
Rhode Island	RI	Sinaloa	SI
South Carolina	SC	Sonora	SO
South Carolina	SD	Tabasco	TA
Tennessee	TN	Tamaulipas	TM
Texas	TX	Tlaxcala	TL
Utah	UT	Veracruz	VZ
Vermont	VT	Yucatan	YC
Virginia	VA	Zacatecas	ZT
Washington	WA		
West Virginia	WV	<u>†</u>	
Wisconsin	WI	 	
Wyoming	WY	<u> </u>	
11 youning	1 44 1		

Appendix H - Open

Appendix H is open for clarification of North Carolina specific procedures.

Appendix I - Amended Returns

What is an amended return?

An amended return is any data reported to the Department that adjusts or corrects an original tax filing. The filer may amend a return by filing a supplemental return.

How should I file an amended return?

If the original return was filed on paper, then the amended must be filed by paper. If the original was submitted by EDI, then the amended must be submitted by EDI or via web. Note, after you begin production EDI filing, all returns (both original and amended) must be filed via EDI or web.

Can I put amendments for different periods in one envelope?

No, amendments for different periods should be submitted in separate envelopes. Each file name carries the period covered of the file so it can be uniquely identified.

What information is needed when filing an Amended return?

The Department requires only the amended transaction(s) be filed along with all required summary (TIA) segments regardless of whether or not there has been a change in the summary value. Required Summary values, which have not changed, should be sent with a zero value. Summary values that have changed should indicate the change in value. For example, if the original return was sent with a penalty of \$15 but the correct value is \$10, the amended return should include a penalty value of -5.

Sometimes our back-office systems process a schedule transaction with a bill of lading date for a prior filing period, but we have already filed that return with the Department. How should we handle these late loads? The late loads must be reported by amending the return in which the activity occurred. Returns submitted via EDI in NC are not capable of accepting schedule transactions with a bill of lading date for a prior filing period. Late loads may not be included with current period schedule transactions. Activity must be reported in the filing period in which it occurred.

How are administrative discounts determined when filing an amended return?

The total administrative discount across all returns for a filing period, i.e., the original return and all amendments, is not to exceed \$8,000.

Appendix J - Sample EDI Files

Gas-1202 Motor Fuel Supplier Return (SDR)

(Formatted with carriage returns for viewing – in an actual filing, carriage returns would be omitted.) **Note: The Motor Fuel Supplier Return should be within its own ST/SE loop.**

```
ISA~00~
                  ~00~
                                ~ZZ~123456789
                                                    ~ZZ~NCMOTORFUELS
~051116~1619~|~00403~000001763~0~T~^\
GS~TF~12345678~NCMOTORFUELS~20051116~161945~1764~X~004030\
ST~813~1765~1.0\
BTI~T6~050~47~NCMOTORFUELS~20051116~FUEL~24~123456789~49~12345678901~SV~Zy0000001~00\
DTM~194~20051031\
TIA~5001~~~57214~GA\
N1~TP~Motor Fuel Company\
N3\sim1234 Any Street\simP.O. Box 47\setminus
N4~Raleigh~NC~27600~US\
PER~CN~General Smith~TE~2225551111~FX~222555222~EM~General@MotorFuelCo.com\
PER~EA~EDI Jones~TE~2225551111~FX~2225552222~EM~EDI@MotorFuelCo.com\
TFS~T2~SDR\
REF~55~1\
TIA~5003~21766.67~~57214~GA\
TFS~T3~S02~~~94~CE\
REF~55~2\
FGS~S\
REF~55~3\
TIA~5005~21766.67\
TIA~5008~0\
TIA~5009~0\
TFS~T3~S02A~PG~065~94~CE\
REF~55~4\
FGS~S\
REF~55~5\
TIA~5005~13334.53\
TFS~T3~S02A~PG~160~94~CE\
REF~55~6\
FGS~S\
REF~55~7\
TIA~5005~8312.54\
TFS~T3~S02C~PG~065~94~CE\
REF~55~8\
FGS~S\
REF~55~9\
TIA~5005~85.70\
TFS~T3~S02C~PG~160~94~CE\
REF~55~10\
FGS~S\
REF~55~11\
TIA~5005~53.42\
TFS~T3~S02C~PG~226~94~CE\
REF~55~12\
FGS~S\
REF~55~13\
TIA~5005~2.49\
TFS~T3~S03A01~PG~065~94~CE\
REF~55~14\
FGS~S\
REF~55~15\
TIA~5005~13.56\
TFS~T3~S03A01~PG~160~94~CE\
```

```
REF~55~16\
FGS~S\
REF~55~17\
TIA~5005~8.45\
TFS~T3~S03B02~PG~065~94~CE\
REF~55~18\
FGS~S\
REF~55~19\
TIA~5005~346.00\
TFS~T3~S03B02~PG~160~94~CE\
REF~55~20\
FGS~S\
REF~55~21\
TIA~5005~216.00\
TFS~T3~S03B02~PG~226~94~CE\
REF~55~22\
FGS~S\
REF~55~23\
TIA~5005~10.00\
TFS~T3~S03C~PG~065~94~CE\
REF~55~24\
FGS~S\
REF~55~25\
TIA~5005~346.00\
TFS~T3~S03C~PG~160~94~CE\
REF~55~26\
FGS~S\
REF~55~27\
TIA~5005~216.00\
TFS~T3~1~PG~065~94~J \
REF~55~28\
N1~OT~~TC~T62TN9999\
N1~SE~A FUEL SELLER INC~24~11133311101\
N1~CA~A FUEL TRANSPORTER INC~24~33322233301\
N1~ST~NC\
N4~MORRISTOWN~NC\
FGS~D~BM~1075682\
REF~55~29\
DTM~095~20120104\
TIA~5005~~~7516~GA\
TIA~5006~~~7481~GA\
TIA~5007~~~7516~GA\
FGS~D~BM~1075682\
REF~55~30\
DTM~095~20120104\
TIA~5005~~~6647~GA\
TIA~5006~~~6591~GA\
TIA~5007~~~6647~GA\
FGS~D~BM~1075994\
REF~55~31\
DTM~095~20120105\
TIA~5005~~~8874~GA\
TIA~5006~~~8808~GA\
TIA~5007~~~8874~GA\
TFS~T3~5C~PG~124~94~J \
REF~55~32\
N1~OT~~TC~T62TN9999\
N1~CA~FUEL TRANSPORTER INC~24~33322233301\
N1~BY~FUEL BUYER INC~24~12312312301\
N1~ST~NC\
N4~MORRISTOWN~NC\
FGS~D~BM~1078045\
REF~55~33\
```

```
DTM~095~20120112\
TIA~5005~~~11588~GA\
TIA~5006~~~11521~GA\
TIA~5007~~~11588~GA\
TFS~T3~5C~PG~160~94~J \
REF~55~34\
N1~OT~~TC~T62TN9999\
N1~CA~FUEL TRANSPORTER INC~24~33322233301\
N1~BY~FUEL BUYER INC~24~12312312301\
N1~ST~NC\
N4~GAINESVILLE~NC\
FGS~D~BM~311634\
REF~55~35\
DTM~095~20120112\
TIA~5005~~~15032~GA\
TIA~5006~~~15007~GA\
TIA~5007~~~15032~GA\
TFS~T3~5A~PG~160~94~J \
REF~55~36\
N1~OT~~TC~T62TN9999\
N1~CA~FUEL TRANSPORTER INC~24~33322244401\
N1~BY~FUEL BUYER INC~24~12312312301\
N1~ST~NC\
N4~MORRISTOWN~NC\
FGS~D~BM~1078052\
REF~55~37\
DTM~095~20120112\
TIA~5005~~~3020~GA\
TIA~5006~~~3008~GA\
TIA~5007~~~3020~GA\
FGS~D~BM~1079963\
REF~55~38\
DTM~095~20120119\
TIA~5005~~~3533~GA\
TIA~5006~~~3511~GA\
TIA~5007~~~3533~GA\
TFS~T3~6F~PG~227~94~J \
REF~55~39\
N1~OT~~TC~T62TN9989\
N1~CA~FUEL TRANSPORTER INC~24~33322233301\
N1~BY~FUEL BUYER INC~24~12312312301\
N1~ST~NC\
{\tt N4{\sim}CARY{\sim}NC} \setminus
FGS~D~BM~266922\
REF~55~40\
DTM~095~20120119\
TIA~5005~~~1004~GA\
TIA~5006~~~1000~GA\
TIA~5007~~~1004~GA\
SE~163~1765\
GE~1~1764\
IEA~1~00001763\
```

Gas-1202 Motor Fuel Supplier Return (SDR) – No Activity (Zero Return)

(Formatted with carriage returns for viewing – in an actual filing, carriage returns would be omitted.)

```
ISA~00~
                               ~ZZ~123456789
                                                   ~ZZ~NCMOTORFUELS
~051116~1619~|~00403~000001763~0~T~^\
GS~TF~12345678~NCMOTORFUELS~20051116~161945~1764~X~004030\
ST~813~1765~1.0\
BTI~T6~050~47~NCMOTORFUELS~20051116~FUEL~24~123456789~49~12345678901~SV~Zy0000001~00\
DTM~194~20051031\
TIA~5001~~~0~GA\
N1~TP~Motor Fuel Company\
N3\sim1234 Any Street\simP.O. Box 47\
N4~Raleigh~NC~27600~US\
PER~CN~General Smith~TE~2225551111~FX~2225552222~EM~General@MotorFuelCo.com\
PER~EA~EDI Jones~TE~2225551111~FX~2225552222~EM~EDI@MotorFuelCo.com\
TFS~T2~SDR\
REF~55~1\
REF~BE~1\
SE~13~1765\
GE~1~1764\
IEA~1~00001763\
```

Gas-1202 Motor Fuel Supplier Return (SDR) - Amended Filing

(Formatted

with carriage returns for viewing – in an actual filing, carriage returns would be omitted.) Note: The Motor Fuel Supplier Return should be within its own ST/SE loop.

```
ISA~00~
                                                    ~ZZ~NCMOTORFUELS
                  ~00~
                                ~ZZ~123456789
~051116~1619~|~00403~000001763~0~T~^\
GS~TF~12345678~NCMOTORFUELS~20051116~161945~1764~X~004030\
ST~813~1765~1.0\
BTI~T6~050~47~NCMOTORFUELS~20051116~FUEL~24~123456789~49~12345678901~SV~Zy0000001~~CO\
DTM~194~20051031\
TIA~5001~~~57214~GA\
N1~TP~Motor Fuel Company\
N3~1234 Any Street~P.O. Box 47\
N4~Raleigh~NC~27600~US\
PER~CN~General Smith~TE~2225551111~FX~2225552222~EM~General@MotorFuelCo.com\
PER~EA~EDI Jones~TE~2225551111~FX~2225552222~EM~EDI@MotorFuelCo.com\
TFS~T2~SDR\
REF~55~1\
TIA~5003~303.14~~811~GA\
TFS~T3~S02~~~94~CE\
REF~55~2\
FGS~S\
REF~55~3\
TIA~5005~303.14\
TIA~5008~0\
TIA~5009~0\
TFS~T3~S02A~PG~065~94~CE\
REF~55~4\
FGS~S\
REF~55~5\
TIA~5005~301.13\
TFS~T3~S02C~PG~065~94~CE\
REF~55~6\
FGS~S\
REF~55~7\
TIA~5005~2.01\
TFS~T3~S03B02~PG~065~94~CE\
REF~55~8\
FGS~S\
REF~55~9\
TIA~5005~8.00\
TFS~T3~S03C~PG~065~94~CE\
REF~55~10\
FGS~S\
REF~55~11\
TIA~5005~8.00\
TFS~T3~5A~PG~065~94~J \
REF~55~12\
{\tt N1~OT~~TC~T56NC2000} \setminus
N1~CA~FUEL TRANSPORTER INC~24~33322244401\
N1~BY~FUEL BUYER INC~24~12312312301\
N1~ST~NC\
N4~MONROE~NC\
FGS~D~BM~611934\
REF~55~13\
DTM~095~20140226\
TIA~5005~~~8033~GA\
TIA~5006~~~8000~GA\
TIA~5007~~~8033~GA\
FGS~D~BM~611934\
REF~55~14\
```

DTM~095~20140226\
TIA~5005~~~-7222~GA\
TIA~5006~~~-7192~GA\
TIA~5007~~~-7222~GA\
SE~59~1765\
GE~1~1764\
IEA~1~000001763\

Gas-1204 Motor Fuel Terminal Operator Return (TOR)

(Formatted carriage

with

IEA~1~000001763\

returns for viewing – in an actual filing, carriage returns would be omitted.)

Note: Create one ST-SE loop for each Terminal

```
ISA~00~
                  ~00~
                                ~ZZ~123456789
                                                     ~ZZ~NCMOTORFUELS
~051116~1619~|~00403~000001763~0~T~^\
GS~TF~12345678~NCMOTORFUELS~20051116~161945~1764~X~004030\
ST~813~1765~1.0\
\verb|BTI-T6-050-47-NCMOTORFUELS-20051116-FUEL-24-123456789-49-12345678901-SV-Zy0000001-00| \\
DTM~194~20051031\
TIA~5001~~~31275~GA\
N1~TP~Motor Fuel Company\
N3\sim1234 Any Street\simP.O. Box 47\
N4~Raleigh~NC~27600~US\
PER~CN~General Smith~TE~2225551111~FX~2225552222~EM~General@MotorFuelCo.com\
{\tt PER~EA~EDI~Jones~TE~2225551111~FX~2225552222~EM~EDI@MotorFuelCo.com} \\ \\
TFS~T2~TOR~~~TC~T56NC7777\
REF~55~1\
DTM~184~20051031\
TIA~5003~0~~0~GA\
FGS~EI~PG~065\
REF~55~2\
TIA~5002~~~14875~GA\
FGS~EI~PG~160\
REF~55~3\
TIA~5002~~~16643~GA\
TFS~T3~15A~PG~065~94~PL\
REF~55~4\
N1~OT~~TC~T56NC7777\
N1~ON~POSITION HOLDER II~24~777888999\
N1~CA~FUEL PIPELINE~24~999999999\
N1~DT~~TC~T56NC7777\
FGS~D~BM~6343\
REF~55~5\
DTM~095~20051022\
TIA~5005~~~560~GA\
TIA~5006~~~560~GA\
TIA~5007~~~560~GA\
TFS~T3~15B~PG~160~94~J \
REF~55~6\
N1~OT~~TC~T56NC7777\
N1~ON~POSITION HOLDER I~24~333444333\
N1~CA~FUEL TRANSPORTER~24~999999999\
N1~BY~BUYER ABCD~24~23423423400\
N1~ST~NC\
N4~LEXINGTON~NC\
FGS~D~BM~110782\
REF~55~7\
DTM~095~20051028\
TIA~5005~~~478~GA\
TIA~5006~~~478~GA\
TIA~5007~~~478~GA\
FGS~D~BM~76747\
REF~55~8\
DTM~095~20051028\
TIA~5005~~~325~GA\
TIA~5006~~~325~GA\
TIA~5007~~~325~GA\
SE~52~1765\
GE~1~1764\
```

Gas-1301 Motor Fuel Transporter Return (CCR)

(Formatted with carriage returns for viewing – in an actual filing, carriage returns would be omitted.) The Motor Fuel Transporter Return should be within its own ST/SE loop.

```
ISA~00~
                 ~00~
                                ~ZZ~123456789
                                                    ~ZZ~NCMOTORFUELS
~051116~1619~|~00403~000001763~0~T~^\
GS~TF~12345678~NCMOTORFUELS~20051116~161945~1764~X~004030\
ST~813~1765~1.0\
BTI~T6~050~47~NCMOTORFUELS~20051116~FUEL~24~123456789~49~12345678901~SV~Zy0000001~00\
DTM~194~20051031\
TIA~5001~~~38000~GA\
N1~TP~Motor Fuel Company\
N3\sim1234 Any Street\simP.O. Box 47\
N4~Raleigh~NC~27600~US\
PER~CN~General Smith~TE~2225551111~FX~2225552222~EM~General@MotorFuelCo.com\
PER~EA~EDI Jones~TE~2225551111~FX~2225552222~EM~EDI@MotorFuelCo.com\
TFS~T2~CCR\
REF~55~1\
TIA~5004~0.00~~38000~GA\
TFS~T3~S02~~~94~CE\
REF~55~2\
FGS~S\
REF~55~3\
TIA~5009~50.00\
TFS~T3~14A~PG~160~94~R \
REF~55~4\
N1~OT~~TC~T56NC9999\
N1~SE~SELLER X~24~55544455501\
N1~CI~ FUEL CONSIGNOR~24~333222333\
N1~CA~FUEL CARRIER~24~999999999\
N1~BY~FUEL BUYER~24~111221111\
N1~ST~SC\
N4~CHARLESTON~SC\
FGS~D~BM~32125\
REF~55~5\
DTM~095~20051003\
TIA~5005~~~30000~GA\
TIA~5006~~~30000~GA\
TIA~5007~~~30000~GA\
TFS~T3~14B~PG~160~94~J \
REF~55~6\
N1~OT~~TC~T99SC0000\
N1~SE~SELLER X~24~55544455501\
N1~CI~ FUEL CONSIGNOR~24~333222333\
N1~CA~FUEL CARRIER~24~777889999\
N1~BY~FUEL BUYER~24~111221111\
N1~ST~NC\
N4~SPARTA~NC\
FGS~D~BM~32127\
REF~55~7\
DTM~095~20040610\
TIA~5005~~~8000~GA\
TIA~5006~~~8010~GA\
TIA~5007~~~8000~GA\
SE~48~1765\
GE~1~1764\
IEA~1~00001763\
```